TRANS-TASMAN COMPARISONS

Diverging economic conditions in New Zealand and Australia

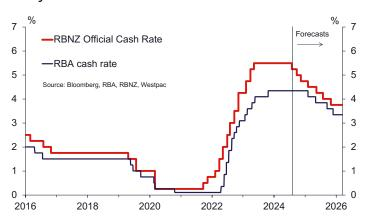
August 2024



OVERVIEW

- · While the Reserve Bank of New Zealand has now begun reducing the Official Cash Rate, the expected start of Australia's monetary policy easing cycle has been pushed back until early-2025.
- · Inflation on both sides of the Tasman is dropping back, but the downtrend In core inflation measures in New Zealand looks more pronounced.
 - · In New Zealand, headline inflation is on course to fall below 3% in the September quarter and it's expected to trend down towards 2% over the coming year.
 - Headline inflation in Australia will temporarily drop below 3% this year, mainly due to one-off cost of living support measures. As the impact of those policies fades, inflation is set to rise back above 3%. Core inflation is not expected to fall below 3% until the second half of 2025.
- Economic growth in New Zealand has been weaker recently and is set to remain relatively low in 2025. The New Zealand labour market looks likely to remain relatively weak and the unemployment rate will remain (unusually) high.
- Australia has a stronger trade position, underpinned by its focus on hard commodities (in contrast to New Zealand's consumer and food-oriented exports). It also has a stronger fiscal position, with much lower levels of net debt. Those factors are likely to be supportive for Australia's longer-term growth potential relative to New Zealand.

Policy interest rates



Headline inflation



MONETARY POLICY

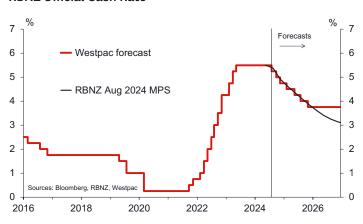
Post-pandemic tightening cycles.

- Monetary policy in New Zealand was tightened more aggressively compared to Australia. The RBNZ increased its OCR to 175bp above our assumed long-run neutral level of 3.75% whereas the RBA increased the cash rate to 85bps above Westpac's long run estimate of 3.50%.
- Australia's less pronounced tightening cycle reflects their higher inflation target (2.5% midpoint vs 2% in NZ), a higher proportion of floating rate lending and an increased focus on preserving employment in the Australian case.
- Australian GDP and labour market have consequently been stronger but inflation more persistent.

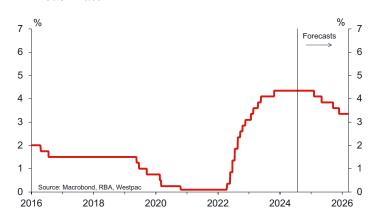
Forecast easing cycles.

- The RBNZ has begun cutting the OCR and will continue cuts over the coming year. The OCR is forecast to reach a terminal rate of 3.75% (a fall of 175bps) by the end of 2025.
- In contrast, we've pushed back our expectations for the start of rate cuts from the RBA from November to February, with 100bps of cuts expected over 2025.
- The differing approaches imply different risks. Australian inflation may take longer to fall. In contrast, in New Zealand there may be larger risks of inflation undershooting 2% and the unemployment rate will peak higher.

RBNZ Official Cash Rate



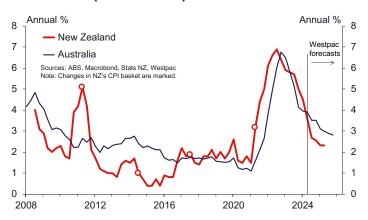
RBA Cash Rate



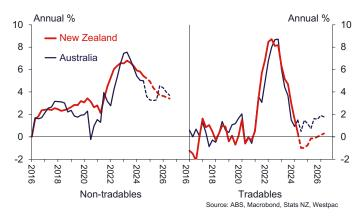
INFLATION

- · Core inflation is cooling in both countries, but more gradually in Australia.
 - Quarterly trimmed mean inflation in Australia has flattened off at rates of around 0.8% in recent quarters. In annual terms, it's not expected to drop below 3% until the second half of 2025.
 - In contrast, in New Zealand while quarterly non-tradables inflation remains elevated, it is steadily easing and should moderate in the year ahead. Trimmed mean inflation is similar in both countries (despite NZ having a lower inflation target) but is moderating more slowly in Australia in recent quarters and is forecast to continue to drop more slowly.
- Looking under the surface, over the past year New Zealand has recorded sharper falls in the prices for some tradable items like food, apparel and furnishing.
- Trends in non-tradables prices over the past year have been more mixed. New Zealand has recorded larger increases for items like insurance and local council rates. In contrast, Australia has had larger increases in housing rents and the cost of new homes consistent with Australia's stronger housing market.

Core inflation (trimmed mean)



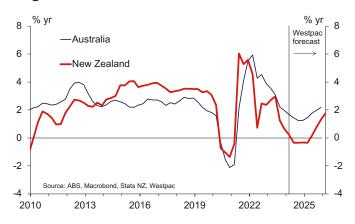
Inflation components (Westpac forecasts shown as dashed lines)



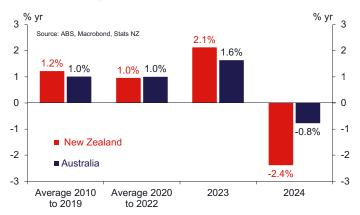
ECONOMIC GROWTH

- New Zealand is in a shallow but prolonged recession while growth continues in Australia.
 - In New Zealand, GDP has fallen 0.5% over the past 18 months. We estimate that activity contracted a further 0.6% in the June quarter, with a 0.2% fall expected in the September quarter.
 - · In contrast, while GDP growth in Australia has slowed, it remains positive.
 - This is despite NZ population growth running slightly more strongly than in Australia (2.9% vs 2.5% yoy).
- The Australian economy is expected to continue outperforming New Zealand over the coming year.
 - We're forecasting the New Zealand economy will contract by 0.3% over 2024 and that it will grow 1.3% in 2025.
 - The Australian economy is forecast to grow 1.6% in 2024 and 2.3% in 2025.
- While per capita GDP growth was similar prior to the pandemic, it has slowed more sharply in New Zealand over the past year. In the year to March 2024, per capita GDP in New Zealand fell 2.4%, with Australia recording a more modest 0.8% drop.

GDP growth



Per capita GDP growth (March year, constant prices)



SECTORS

Households.

Household spending has been slowing on both sides of the Tasman, but the
downturn in New Zealand has been more pronounced. Retail spending levels in
New Zealand have fallen nearly 4% since the start of the year. In contrast, retail
spending levels in Australia were up 1.3% over the same period. Household
spending in Australia is expected to continue outpacing New Zealand over the
year ahead.

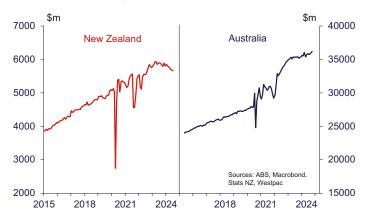
Businesses.

 Recent surveys, such as the PMIs, have shown a downturn in trading conditions in both New Zealand and Australia. Investment spending has been weaker in New Zealand.

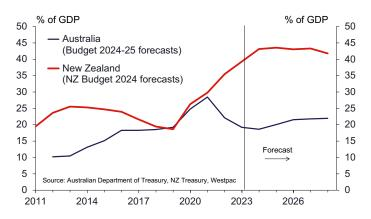
Fiscal policy.

- Budget 2024 marked a shift to more restraint in New Zealand although the operating deficit is expected to remain around 2 to 3% of GDP and net debt will remain above the long run target range of 20% to 40%. NZ tax cuts occurred from end July but are smaller than in Australia.
- Australia's fiscal position is much stronger. The Australian Treasury is forecasting a smaller structural deficit of around 1% of GDP over the coming years. And net debt is projected to remain below 22% of GDP. Tax cuts and household support payments are much larger at the Federal and State level.

Core retail spending (monthly)



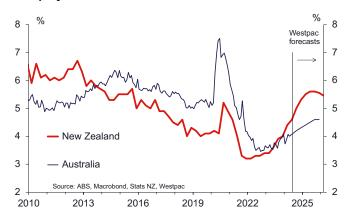
Net core Crown debt



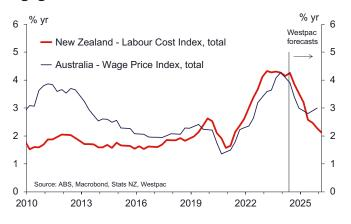
LABOUR MARKET

- With a sharper downturn in economic activity, New Zealand's labour market has softened by more than in Australia. And in a reversal of the trend seen over the past decade, unemployment in New Zealand is expected to linger at higher levels than in Australia over the coming years.
 - Unemployment in New Zealand has risen from a low of 3.2% to 4.6% currently, and it is expected to rise to 5.6% over the year ahead (well above trend levels of around 4.5%). Employment levels have fallen 0.6% since March, and job advertisements have fallen sharply.
 - Unemployment in Australia has risen from a low of 3.5% to 4.1% in the March quarter. Unemployment is expected to rise to 4.6% over 2025 – a little above trend levels.
- Wage growth in New Zealand has remained firm at this stage (with some of that strength due to public sector pay agreements), but it is expected to slow more materially over the year ahead. Wage growth in Australia has been slightly more modest, in part due to the impact of enterprise agreements.

Unemployment



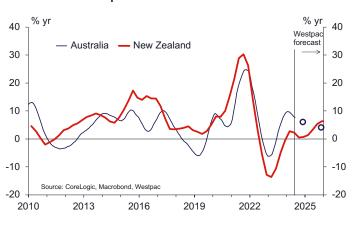
Wage growth



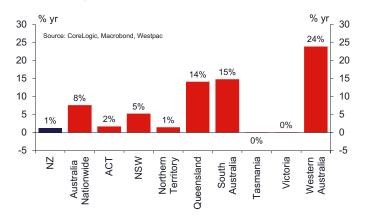
HOUSING MARKET

- Housing market activity in New Zealand has been subdued over the past two years, with low sales and prices effectively remaining flat. House price growth in New Zealand is expected to remain muted over the remainder of 2024, with a recovery taking hold over 2025 as borrowing costs decline.
- Australia's housing market has been more resilient, with more modest falls in prices in the wake of the pandemic and a faster recovery more recently.
 Australian house prices are up close to 8% over the past year.
- · Consistent with its softer housing market, housing credit growth has been lower in New Zealand. Housing lending in New Zealand rose 3.3% in the year to June, compared to a rise of 4.7% in Australia.
- While around 90% of New Zealand mortgages are fixed for a period, less than a third of Australian mortgages are on fixed rates. As a result, interest rate changes tend to flow through to households more quickly in Australia than in New Zealand.

Nationwide house prices



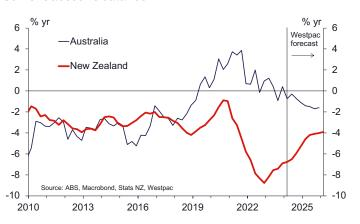
House price growth - past 12 months



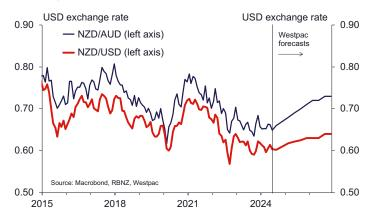
CURRENT ACCOUNT AND THE EXCHANGE RATE

- Australia currently enjoys a stronger trade position than New Zealand, and that's set to continue.
- New Zealand's current account narrowed to 6.8% of GDP in the March quarter.
 It's expected to continue shrinking over the coming year as the recovery in tourism exports continues, and as soft domestic demand dampens spending on imports. That will see New Zealand's current account deficit trending to around 4% of GDP.
- · Australia's current account deficit was just 0.7% of GDP in the March quarter. While it's expected to widen modestly over the next few years, it's set to remain much smaller than in New Zealand. That's because Australia's exports are heavily oriented towards hard commodities, while New Zealand's exports mainly relate to food products and consumer goods. Consequently, Australia has been better positioned to weather the current softness in global consumer demand, especially in key markets like China. The prospects for Australia's exports earnings are also more favourable over the longer term.
- New Zealand's large twin deficits fiscal and current account and weaker growth outlook will weigh on the NZ dollar. And as policy easing from the RBNZ reduces New Zealand's yield advantage, we see scope for the NZ dollar to weaken against the AUD.
- · Both the NZD/USD and AUD/USD are expected to appreciate over the coming year, but there is likely to be a more pronounced rise in the AUD.

Current account balance



Exchange rates



TAKE OUTS

The diverging trends in economic activity in New Zealand and Australia stem heavily from the different monetary policy strategies being pursued, each with its own risks and benefits.

The RBNZ tightened to a greater extent, and that has resulted in a sharper slowdown in activity, along with more tangible signs that inflation pressures are dissipating. That's also meant the RBNZ was able to begin cutting rates sooner.

In contrast, policy has been tightened by less in Australia. That's seen a more resilient labour market and economic growth. But it's also resulted in a more gradual easing in underlying inflation, with rates remaining on hold for longer.

Both nations have a strong trade focus and China is a key trading partner. However, Australia's focus on hard commodities (in contrast to New Zealand's focus on food and consumer exports) has helped to underpin stronger growth in its export earnings, especially given the current softness in global consumer spending. That advantage is likely to persist over the coming years.

Australia also has a much stronger fiscal position, with smaller operating deficits projected over the coming years and much lower levels of net debt.

Combined, Australia's superior fiscal and current account positions are likely to be supportive of its longer-term growth potential relative to New Zealand.

Those factors also mean that Australia is viewed as 'lower risk' by financial markets, with higher borrowing costs in New Zealand. However, that difference is set to narrow over the coming year given the diverging trends in inflation and activity, with interest rate cuts expected sooner in New Zealand.

CONTACT

Westpac Economics team westpac.co.nz/economics

economics@westpac.co.nz

Kelly Eckhold, Chief Economist +64 9 348 9382 | +64 21 786 758 kelly.eckhold@westpac.co.nz

Satish Ranchhod, Senior Economist +64 9 336 5668 | +64 21 710 852 satish.ranchhod@westpac.co.nz

Darren Gibbs, Senior Economist +64 9 367 3368 | +64 21 794 292 darren.gibbs@westpac.co.nz

Michael Gordon, Senior Economist +64 9 336 5670 | +64 21 749 506 michael.gordon@westpac.co.nztPaul Clark, Industry Economist +64 9 336 5656 | +64 21 713 704 paul.clark@westpac.co.nz

Past performance is not a reliable indicator of future performance. The forecasts given in this document are predictive in character. Whilst every effort has been taken to ensure that the assumptions on which the forecasts are based are reasonable, the forecasts may be affected by incorrect assumptions or by known or unknown risks and uncertainties. The ultimate outcomes may differ substantially from these forecasts.

DISCLAIMER

Things you should know.

Westpac Institutional Bank is a division of Westpac Banking Corporation ABN 33 007 457 141 ('Westpac').

Disclaimer.

This material contains general commentary, and market colour. The material does not constitute investment advice. Certain types of transactions, including those involving futures, options and high yield securities give rise to substantial risk and are not suitable for all investors. We recommend that you seek your own independent legal or financial advice before proceeding with any investment decision. This information has been prepared without taking account of your objectives, financial situation or needs. This material may contain material provided by third parties. While such material is published with the necessary permission none of Westpac or its related entities accepts any responsibility for the accuracy or completeness of any such material. Although we have made every effort to ensure the information is free from error, none of Westpac or its related entities warrants the accuracy, adequacy or completeness of the information, or otherwise endorses it in any way. Except where contrary to law, Westpac and its related entities intend by this notice to exclude liability for the information. The information is subject to change without notice and none of Westpac or its related entities is under any obligation to update the information or correct any inaccuracy which may become apparent at a later date. The information contained in this material does not constitute an offer, a solicitation of an offer, or an inducement to subscribe for, purchase or sell any financial instrument or to enter a legally binding contract. Past performance is not a reliable indicator of future performance. Whilst every effort has been taken to ensure that the assumptions on which the forecasts are based are reasonable, the forecasts may be affected by incorrect assumptions or by known or unknown risks and uncertainties. The ultimate outcomes may differ substantially from these forecasts.

Country disclosures.

Australia: Westpac holds an Australian Financial Services Licence (No. 233714). This material is provided to you solely for your own use and in your capacity as a wholesale client of Westpac.

New Zealand: In New Zealand, Westpac Institutional Bank refers to the brand under which products and services are provided by either Westpac or Westpac New Zealand Limited ("WNZL"). Any product or service made available by WNZL does not represent an offer from Westpac or any of its subsidiaries (other than WNZL). Neither Westpac nor its other subsidiaries guarantee or otherwise support the performance of WNZL in respect of any such product. The current disclosure statements for the New Zealand branch of Westpac and WNZL can be obtained at the internet address www. westpac.co.nz.

China, Hong Kong, Singapore and India: This material has been prepared and issued for distribution in Singapore to institutional investors, accredited investors and expert investors (as defined in the applicable Singapore laws and regulations) only. Recipients in Singapore of this material should contact Westpac Singapore Branch in respect of any matters arising from, or in connection with, this material. Westpac Singapore Branch holds a wholesale banking licence and is subject to supervision by the Monetary Authority of Singapore. Westpac Hong Kong Branch holds a banking license and is subject to supervision by the Hong Kong Monetary Authority. Westpac Hong Kong branch also holds a license issued by the Hong Kong Securities and Futures Commission (SFC) for Type 1 and Type 4 regulated activities. This material is intended only to "professional investors" as defined in the Securities and Futures Ordinance and any rules made under that Ordinance. Westpac Shanghai and Beijing Branches hold banking licenses and are subject to supervision by the China Banking and Insurance Regulatory Commission (CBIRC). Westpac Mumbai Branch holds a banking license from Reserve Bank of India (RBI) and subject to regulation and supervision by the RBI.

UK: The contents of this communication, which have been prepared by and are the sole responsibility of Westpac Banking Corporation London and Westpac Europe Limited. Westpac (a) has its principal place of business in the United Kingdom at Camomile Court, 23 Camomile Street, London EC3A 7LL, and is registered at Cardiff in the UK (as Branch No. BR00106), and (b) authorised and regulated by the Australian Prudential Regulation Authority in Australia. Westpac is authorised in the United Kingdom by the

Prudential Regulation Authority. Westpac is subject to regulation by the Financial Conduct Authority and limited regulation by the Prudential Regulation Authority. Details about the extent of our regulation by the Prudential Regulation Authority are available from us on request. Westpac Europe Limited is a company registered in England (number 05660023) and is authorised by the Prudential Regulation Authority and regulated by the Financial Conduct Authority and the Prudential Regulation Authority.

This communication is being made only to and is directed at (a) persons who have professional experience in matters relating to investments who fall within Article 19(5) of the Financial Services and Markets Act 2000 (Financial Promotion) Order 2005 (the "Order") or (b) high net worth entities, and other persons to whom it may otherwise lawfully be communicated, falling within Article 49(2)(a) to (d) of the Order (all such persons together being referred to as "relevant persons"). Any person who is not a relevant person should not act or rely on this communication or any of its contents. The investments to which this communication relates are only available to and any invitation, offer or agreement to subscribe, purchase or otherwise acquire such investments will be engaged in only with, relevant persons. Any person who is not a relevant person should not act or rely upon this communication or any of its contents. In the same way, the information contained in this communication is intended for "eligible counterparties" and "professional clients" as defined by the rules of the Financial Conduct Authority and is not intended for "retail clients". With this in mind, Westpac expressly prohibits you from passing on the information in this communication to any third party. In particular this communication and, in each case, any copies thereof may not be taken, transmitted or distributed, directly or indirectly into any restricted jurisdiction. This communication is made in compliance with the Market Abuse Regulation (Regulation(EU) 596/2014).

Investment recommendations disclosure.

The material may contain investment recommendations, including information recommending an investment strategy. Reasonable steps have been taken to ensure that the material is presented in a clear, accurate and objective manner. Investment Recommendations for Financial Instruments covered by MAR are made in compliance with Article 20 MAR. Westpac does not apply MAR Investment Recommendation requirements to Spot Foreign Exchange which is out of scope for MAR.

Unless otherwise indicated, there are no planned updates to this Investment Recommendation at the time of publication. Westpac

has no obligation to update, modify or amend this Investment Recommendation or to notify the recipients of this Investment Recommendation should any information, including opinion, forecast or estimate set out in this Investment Recommendation change or subsequently become inaccurate.

Westpac will from time to time dispose of and acquire financial instruments of companies covered in this Investment Recommendation as principal and act as a market maker or liquidity provider in such financial instruments.

Westpac does not have any proprietary positions in equity shares of issuers that are the subject of an investment recommendation.

Westpac may have provided investment banking services to the issuer in the course of the past 12 months.

Westpac does not permit any issuer to see or comment on any investment recommendation prior to its completion and distribution.

Individuals who produce investment recommendations are not permitted to undertake any transactions in any financial instruments or derivatives in relation to the issuers covered by the investment recommendations they produce.

Westpac has implemented policies and procedures, which are designed to ensure conflicts of interests are managed consistently and appropriately, and to treat clients fairly.

The following arrangements have been adopted for the avoidance and prevention of conflicts in interests associated with the provision of investment recommendations.

- (i) Chinese Wall/Cell arrangements;
- (ii) physical separation of various Business/Support Units;
- (iii) and well defined wall/cell crossing procedures;
- (iv) a "need to know" policy;
- (v) documented and well defined procedures for dealing with conflicts of interest:
- (vi) steps by Compliance to ensure that the Chinese Wall/ Cell arrangements remain effective and that such arrangements are adequately monitored.

U.S: Westpac operates in the United States of America as a federally licensed branch, regulated by the Office of the

Comptroller of the Currency. Westpac is also registered with the US Commodity Futures Trading Commission ("CFTC") as a Swap Dealer, but is neither registered as, or affiliated with, a Futures Commission Merchant registered with the US CFTC. Westpac Capital Markets, LLC ('WCM'), a wholly-owned subsidiary of Westpac, is a broker-dealer registered under the U.S. Securities Exchange Act of 1934 ('the Exchange Act') and member of the Financial Industry Regulatory Authority ('FINRA'). This communication is provided for distribution to U.S. institutional investors in reliance on the exemption from registration provided by Rule 15a-6 under the Exchange Act and is not subject to all of the independence and disclosure standards applicable to debt research reports prepared for retail investors in the United States. WCM is the U.S. distributor of this communication and accepts responsibility for the contents of this communication. All disclaimers set out with respect to Westpac apply equally to WCM. If you would like to speak to someone regarding any security mentioned herein, please contact WCM on +1 212 389 1269. All disclaimers set out with respect to Westpac apply equally to WCM.

Investing in any non-U.S. securities or related financial instruments mentioned in this communication may present certain risks. The securities of non-U.S. issuers may not be registered with, or be subject to the regulations of, the SEC in the United States. Information on such non-U.S. securities or related financial instruments may be limited. Non-U.S. companies may not subject to audit and reporting standards and regulatory requirements comparable to those in effect in the United States. The value of any investment or income from any securities or related derivative instruments denominated in a currency other than U.S. dollars is subject to exchange rate fluctuations that may have a positive or adverse effect on the value of or income from such securities or related derivative instruments

The author of this communication is employed by Westpac and is not registered or qualified as a research analyst, representative, or associated person under the rules of FINRA, any other U.S. self-regulatory organisation, or the laws, rules or regulations of any State. Unless otherwise specifically stated, the views expressed herein are solely those of the author and may differ from the information, views or analysis expressed by Westpac and/or its affiliates.

