Mestpac

Institutional Bank

Fortnightly Agri Update

17 February 2016

and in the state of the state o

Slip sliding away

Dairy prices took another step lower in last night's GlobalDairyTrade auction. The headline index slid 2.8%, while whole milk powder prices were down 3.7%. Although lower prices were well signalled by futures markets, last night's confirmation will still come as a disappointment to the industry.

Nonetheless, while disappointing, last night's auction was consistent with our recently updated farm gate milk price forecasts. We are now expecting a milk price of \$4 this season and \$4.60 for 2016/17 season as recent themes of strong growth in supply and lacklustre demand show few signs of reversing any time soon.

On the supply side, while Southern Hemisphere production is contracting as producers respond to lower prices and fear of worsening weather conditions (Dairy Australia is forecasting a 1%-2% fall in Australian milk production in the year to June, New Zealand production is likely to be down around 2%). But Northern Hemisphere production, and in particular European milk production, is continuing to grow strongly. European milk production was up 5.3% in November compared to a year ago, while year to date production is running 2.2% ahead. This means Europe is producing around 2.7bn litres more milk in the 11 months to November than it did a year ago. To put this in context, NZ in total produced around 21bn litres of milk in the 2014/15 season. And perhaps even more importantly, European dairy exports are also expanding. The quantity of European SMP exports has increased 6% in 2015 compared to 2014, while butter exports are up a whopping 30%.

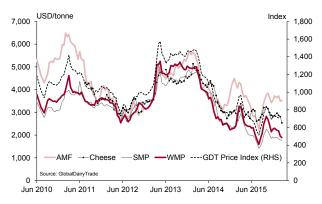
In contrast, while US milk production has also increased by 1.2% in the year to November (with the USDA forecasting a further 1.7% increase in 2016), relatively buoyant domestic demand for butter and cheese is soaking up some of this growth in supply. US butter exports more than halved in 2015 while cheese exports were down 14% and SMP exports were roughly flat. US producers in particular are also benefitting from lower feed costs, which are providing some offset to falling milk prices.

Meanwhile on the demand side of the ledger, Chinese demand for WMP remains lacklustre. While the removal of trade restrictions on Iran is certainly good news for New Zealand dairy (and other agricultural) exporters, on its own it's simply not big enough to fill the hole left by reduced Chinese demand (prior to the recent sanctions coming into effect NZ was exporting around \$200m dairy products to Iran per year).

Putting all this together and it still looks like a long tough road ahead for the dairy sector. To date, the sector has displayed impressive resilience. Farmers have trimmed as much fat from their operations as possible – cutting costs, shelving capital investment plans, and increasing reliance on pasture based feed. And with necessity the mother of invention, anecdotally many have also come up with smarter ways of doing things, moving toward adopting best practise and generally improved productivity. Low international oil prices, falling interest rates and a benign inflation environment locally have also helped on the cost side of the ledger.

However, such measures can only continue for so long. If our forecasts are right, and many farmers are facing a third consecutive season where revenues are below costs, signs of stress in the sector are likely to increase. And the impact of this won't just be confined to the rural sector.





GlobalDairyTrade Auction Results, 17 February 2016

| | Change since last auction | Price index USD/ Tonne |
|--------------------------|------------------------------|---------------------------|
| Anhydrous Milk Fat (AMF) | 1.5% | \$3,527 |
| Butter Milk Power (BMP) | -1.2% | \$1,496 |
| Butter | -2.3% | \$2,834 |
| Skim Milk Powder (SMP) | -1.4% | \$1,762 |
| Whole Milk Powder (WMP) | -3.7% | \$1,890 |
| Cheddar | -5.6% | \$2,535 |
| GDT Price Index | -2.8% | |

Payout Forecast Table

| | 2015/16 | | 2016/17 |
|------------|----------|---------|---------|
| | Fonterra | Westpac | Westpac |
| Milk Price | \$4.15 | \$4.00 | \$4.60 |

Anne Boniface

Senior Economist

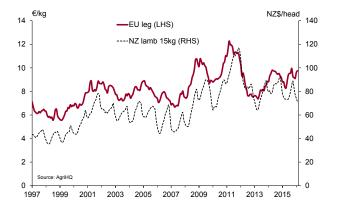
Beyond the farm gate



Lamb

| | Current price level compared to 10 year average | Next 6 months |
|-------|--|---------------|
| Trend | Average | ¥ |

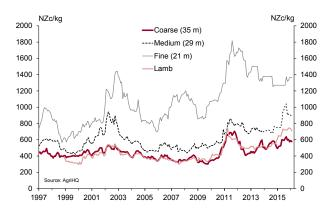
We continue to expect relatively tight supplies in New Zealand and Australia to underpin lamb prices this year. However, expectations of weaker growth in China and the Middle East (on the back of sharply lower oil prices) are likely prove a headwind to any significant improvement in prices



Wool

| Current price level compared to 10 year average | | Next 6 months | |
|--|---------------|---------------|--|
| Trend | Above Average | V | |

AgriHQ report reduced buyer demand in the most recent wool auctions late last year. Looking ahead, we expect subdued outlook for growth in China to continue to weigh on demand. Sharply lower oil prices will also make synthetic substitutes for wool relatively cheaper. While prices have held up relatively well to date, they could come under pressure in 2016.

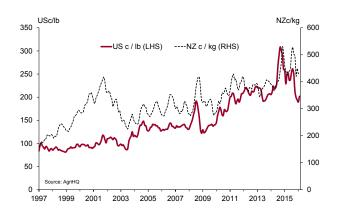


NB: Trend arrows indicate direction of change in world prices.

Beef

| Current price level compared to 10 year average | | Next 6 months | |
|--|------|---------------|--|
| Trend | High | ¥ | |

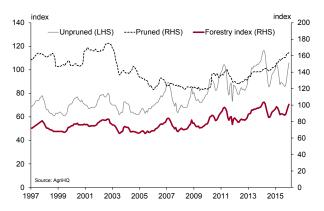
Although we expect to see beef prices moderate a little further in the near term, over a longer horizon, we expect tight international supplies, particularly out of Australia, to support prices. This is supported by recent data which showed Australia's beef exports to the US have slowed sharply in the New Year.



Forestry

| | Current price level compared to 10 year average | Next 6 months |
|-------|---|---------------|
| Trend | High | ¥ |

Log prices have improved noticeably in recent months, apparently as supplies in China have tightened. There have also been reports of improved demand from India. But we are sceptical the situation in China at least will be maintained. An overseas supply response to higher prices is inevitable, and the Chinese economy is softening again. In contrast, the domestic outlook is more favourable. We expect construction activity to pick up strongly over the first half of 2016, which should support domestic prices.



Contact the Westpac economics team

Dominick Stephens, Chief Economist +64 9 336 5671 Michael Gordon, Senior Economist +64 9 336 5670 Satish Ranchhod, Senior Economist +64 9 336 5668 Anne Boniface, Senior Economist +64 9 336 5669 David Norman, Industry Economist +64 9 336 5656 Any questions email: economics@westpac.co.nz

Past performance is not a reliable indicator of future performance. The forecasts given in this document are predictive in character. Whilst every effort has been taken to ensure that the assumptions on which the forecasts are based are reasonable, the forecasts may be affected by incorrect assumptions or by known or unknown risks and uncertainties. The ultimate outcomes may differ substantially from these forecasts.

Disclaimer

Things you should know: Each time someone visits our site, data is captured so that we can accurately evaluate the quality of our content and make improvements for you. We may at times use technology to capture data about you to help us to better understand you and your needs, including potentially for the purposes of assessing your individual reading habits and interests to allow us to provide suggestions regarding other reading material which may be suitable for you.

If you are located in Australia, this material and access to this website is provided to you solely for your own use and in your own capacity as a wholesale client of Westpac Institutional Bank being a division of Westpac Banking Corporation ABN 33 007 457 141 AFSL 233714 ('Westpac'). If you are located outside of Australia, this material and access to this website is provided to you as outlined below.

This material and this website contain general commentary only and does not constitute investment advice. Certain types of transactions, including those involving futures, options and high yield securities give rise to substantial risk and are not suitable for all investors. We recommend that you seek your own independent legal or financial advice before proceeding with any investment decision. This information has been prepared without taking account of your objectives, financial situation or needs. This material and this website may contain material provided by third parties. While such material is published with the necessary permission none of Westpac or its related entities accepts any responsibility for the accuracy or completeness of any such material. Although we have made every effort to ensure the information is free from error, none of Westpac or its related entities warrants the accuracy, adequacy or completeness of the information, or otherwise endorses it in any way. Except where contrary to law, Westpac and its related entities intend by this notice to exclude liability for the information. The information is subject to change without notice and none of Westpac or its related entities is under any obligation to update the information or correct any inaccuracy which may become apparent at a later date. The information contained in this material and this website does not constitute an offer, a solicitation of an offer, or an inducement to subscribe for, purchase or sell any financial instrument or to enter a legally binding contract. Past performance is not a reliable indicator of future performance. The forecasts given in this material and this website are predictive in character. Whilst every effort has been taken to ensure that the assumptions on which the forecasts are based are reasonable, the forecasts may be affected by incorrect assumptions or by known or unknown risks and uncertainties. The ultimate outcomes may differ substantially from these forecasts.

Transactions involving carbon give rise to substantial risk (including regulatory risk) and are not suitable for all investors. We recommend that you seek your own independent legal or financial advice before proceeding with any investment decision. This information has been prepared without taking account of your objectives, financial situation or needs. Statements setting out a concise description of the characteristics of carbon units, Australian carbon credit units and eligible international emissions units (respectively) are available at www. cleanenergyregulator.gov.au as mentioned in section 202 of the Clean Energy Act 2011, section 162 of the Carbon Credits (Carbon Farming Initiative) Act 2011 and section 61 of the Australian National Registry of Emissions Units Act 2011. You should consider each such statement in deciding whether to acquire, or to continue to hold, any carbon unit, Australian carbon credit unit or eligible international emissions unit.

Additional information if you are located outside of Australia

New Zealand: The current disclosure statement for the New Zealand division of Westpac Banking Corporation ABN 33 007 457 141 or Westpac New Zealand Limited can be obtained at the internet address www.westpac.co.nz. Westpac Institutional Bank products and services are provided by either Westpac Banking Corporation ABN 33 007 457 141 incorporated in Australia (New Zealand division) or Westpac New Zealand Limited. For further information please refer to the Product Disclosure Statement (available from your Relationship Manager) for any product for which a Product Disclosure Statement is required, or applicable customer agreement. Download the Westpac NZ QFE Group Financial Advisers Act 2008 Disclosure Statement at www.westpac.co.nz.

China, Hong Kong, Singapore and India: Westpac Singapore Branch holds a wholesale banking licence and is subject to supervision by the Monetary Authority of Singapore. Westpac Hong Kong Branch holds a banking license and is subject to supervision by the Hong Kong Monetary Authority. Westpac Hong Kong branch also holds a license issued by the Hong Kong Securities and Futures Commission (SFC) for Type 1 and Type 4 regulated activity.

Westpac Shanghai and Beijing Branches hold banking licenses and are subject to supervision by the China Banking Regulatory Commission (CBRC). Westpac Mumbai Branch holds a banking license from Reserve Bank of India (RBI) and subject to regulation and supervision by the RBI.

U.K.: Westpac Banking Corporation is registered in England as a branch (branch number BR000106), and is authorised and regulated by the Australian Prudential Regulatory Authority in Australia. WBC is

Disclaimer continued

authorised in the United Kingdom by the Prudential Regulation Authority. WBC is subject to regulation by the Financial Conduct Authority and limited regulation by the Prudential Regulation Authority in the United Kingdom. Details about the extent of our regulation by the Prudential Regulation Authority are available from us on request. Westpac Europe Limited is a company registered in England (number 05660023) and is authorised by the Prudential Regulation Authority and regulated by the Financial Conduct Authority and the Prudential Regulation Authority. This material and this website and any information contained therein is directed at a) persons who have professional experience in matters relating to investments falling within Article 19(1) of the Financial Services Act 2000 (Financial Promotion) Order 2005 or (b) high net worth entities, and other persons to whom it may otherwise be lawfully communicated, falling within Article 49(1) of the Order (all such persons together being referred to as "relevant persons"). The investments to which this material and this website relates are only available to and any invitation, offer or agreement to subscribe, purchase or otherwise acquire such investments will be engaged in only with, relevant persons. Any person who is not a relevant person should not act or rely upon this material and this website or any of its contents. In the same way, the information contained in this material and this website is intended for "eligible counterparties" and "professional clients" as defined by the rules of the Financial Services Authority and is not intended for "retail clients". With this in mind, Westpac expressly prohibits you from passing on the information in this material and this website to any third party. In particular this material and this website, website content and, in each case, any copies thereof may not be taken, transmitted or distributed, directly or indirectly into any restricted jurisdiction.

U.S.: Westpac operates in the United States of America as a federally licensed branch, regulated by the Office of the Comptroller of the Currency. Westpac is also registered with the US Commodity Futures Trading Commission ("CFTC") as a Swap Dealer, but is neither registered as, or affiliated with, a Futures Commission Merchant registered with the US CFTC. Westpac Capital Markets, LLC ('WCM'), a wholly-owned subsidiary of Westpac, is a broker-dealer registered under the U.S. Securities Exchange Act of 1934 ('the Exchange Act') and

member of the Financial Industry Regulatory Authority ('FINRA'). This communication is provided for distribution to U.S. institutional investors in reliance on the exemption from registration provided by Rule 15a-6 under the Exchange Act and is not subject to all of the independence and disclosure standards applicable to debt research reports prepared for retail investors in the United States. WCM is the U.S. distributor of this communication and accepts responsibility for the contents of this communication. If you would like to speak to someone regarding any security mentioned herein, please contact WCM on +1 212 389 1269. All disclaimers set out with respect to Westpac apply equally to WCM.

Investing in any non-U.S. securities or related financial instruments mentioned in this communication may present certain risks. The securities of non-U.S. issuers may not be registered with, or be subject to the regulations of, the SEC in the United States. Information on such non-U.S. securities or related financial instruments may be limited. Non-U.S. companies may not be subject to audit and reporting standards and regulatory requirements comparable to those in effect in the United States. The value of any investment or income from any securities or related derivative instruments denominated in a currency other than U.S. dollars is subject to exchange rate fluctuations that may have a positive or adverse effect on the value of or income from such securities or related derivative instruments.

The author of this communication is employed by Westpac and is not registered or qualified as a research analyst, representative, or associated person under the rules of FINRA, any other U.S. selfregulatory organisation, or the laws, rules or regulations of any State. Unless otherwise specifically stated, the views expressed herein are solely those of the author and may differ from the information, views or analysis expressed by Westpac and/or its affiliates.

For the purposes of Regulation AC only: Each analyst whose name appears in this report certifies that (1) the views expressed in this report accurately reflect the personal views of the analyst about any and all of the subject companies and their securities and (2) no part of the compensation of the analyst was, is, or will be, directly or indirectly related to the specific views or recommendations in this report.