Westpac

Institutional Bank

An update on New Zealand's migration outlook

all has been

October 2015

- Net migration has reached record highs, thanks to a rising inflow of foreign migrants and a drop in the outflow of New Zealanders.
- Weak offshore labour markets particularly in Australia – could keep net migration high for a while yet.
- Strong net migration in the near term is one reason we expect unemployment to rise over the next year.
- But over the longer term, we expect net migration to fall back towards historical averages, as the economy cools, overseas labour markets improve, Auckland's housing shortage worsens, and residence approval targets start to bite.
- Slowing net migration could disappoint property speculators and other businesses counting on ongoing rapid population growth.

Over the last three years, net migration has risen from an annual outflow of more than 3,000 people, to a net inflow of more than 60,000 – 1.3% of New Zealand's population. How long can this continue, and what would a migration downturn mean for New Zealand's labour and housing markets?

In this article we dig into the migration and visa data to find some answers. We find the recent migration boom has reflected offshore drivers – from the weak Australian economy, to the growing number of international students and working holiday makers – as much as local ones.

That suggests net migration could stay high for a while yet, even as the New Zealand economy slows. In particular, until the malaise around Australian job and earning prospects lifts, a renewed exodus of New Zealanders on the scale we saw back in 2011 looks very unlikely.

This is a double-edged sword for the economy. It will support growth across New Zealand's regions, but will also limit migration's ability to act as a 'safety valve' in an economic downturn. We expect unemployment to rise to above 6% over the coming year, and continued high population growth is one of the reasons.

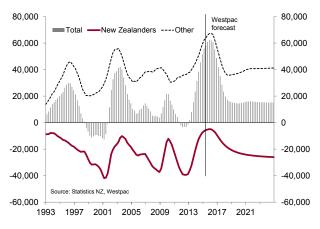
That said, the current rate of population growth does look unsustainably high. Most recent offshore migrants have come to New Zealand on temporary visas, and many will return home over the next few years. For those that intend to settle in New Zealand long-term, doing so will depend on their



ability to obtain work, affordable housing, and a residence visa – all of which are in limited supply. And the number of New Zealanders leaving for Australia will rise eventually, as the Australian economy recovers.

That suggests that beyond the next year or two, it's worth planning for a return to historically more normal levels of net migration – closer to 15,000 a year than 60,000. Such a slowdown wouldn't eliminate the need for a significant further ramp-up in building activity in Auckland, which to date hasn't been sufficient to meet even average rates of population growth. But it could come as a surprise to those who have been banking on recent high rates of population growth continuing for years to come. As we've noted elsewhere, Auckland property prices have been showing increasing signs of being driven by speculation on future capital gain. A migration slowdown could be one factor leading to doubts that Auckland house prices will keep marching higher.

Annual net immigration



What's attracted recent migrants?

Less than half of the turnaround in net migration since 2012 is due to overseas migrants coming in. Most is due to trans-Tasman movements of New Zealanders.

On average over the last three decades, about 28,000 New Zealanders have emigrated each year, mainly for Australia. But the number leaving and returning in any given year is highly sensitive to the health of the Australian job market – while New Zealanders are free to live and work in Australia, since 2001 they have been ineligible for most Australian welfare benefits.

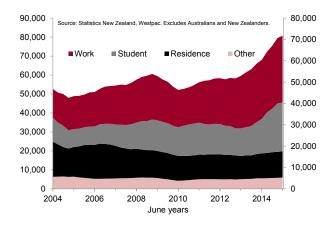
The last few years have been no exception, with 21,500 New Zealanders leaving for Australia over the past year – the lowest since 2003 – and 16,000 returning, the highest on record since the late 1970s. If anything, we've been surprised by the sheer number of people coming back. It's hard to pinpoint a special reason for this, and we suspect perceptions of economic prospects in Australia have simply soured to an unusual degree since the end of the mining boom. The turnaround has been remarkably broad-based – people across the age spectrum are less inclined to move to (or stay in) Australia, and most regions of New Zealand are seeing stronger population growth as a result. And with about 600,000 New Zealanders currently living in Australia, the number of people returning home could stay high for quite a while yet.

Quarterly departures of New Zealanders for Australia, and Australian unemployment expectations



At the same time, the net inflow of offshore migrants has risen to a record high of 65,200 over the past year. Most of these migrants have come on temporary visas, as migrant workers or international students.¹

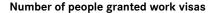
Annual migrant arrivals, by visa type

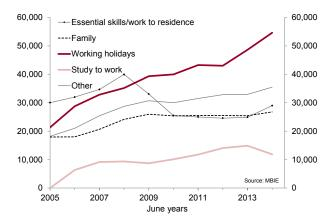


The inflow of work migrants in the past few years has gone far beyond what we saw before the 2008/2009 recession, let alone what we might have expected given New Zealand's economic performance over the past few years. Many of these migrants are probably quite short-term in nature. Some of them will be here for the Christchurch rebuild, but looking at the different types of work visas issued over the last decade shows the biggest growth has been in working holiday visas – which typically last for a year, just long enough to satisfy Statistics New Zealand's definition for long-term migration.

¹ There has also been an increase in Australian citizens, but their number is comparatively tiny, amounting to about 3,000 people over the last year.







Since late 2013 there has also been a surge in international students, particularly from India. This hasn't been unique to New Zealand – the UK and Australia have also seen big increases in Indian student numbers in the last year or two. Many of these students are probably in New Zealand for the longer haul, attracted by the prospect of finding work and eventually settling in New Zealand. The student boom began in late 2013, shortly after visa rules were relaxed to make it easier for foreign students to work. And study has historically been a popular first step on the path to settlement for Indian migrants, most of whom first arrive in New Zealand as international students.

9.000 9,000 Source: Statistics NZ, MBIE Other 8.000 8.000 Student 7.000 7.000 Residence 6,000 ----Residence approvals 6,000 5.000 5,000 4,000 4.000 3 000 3 000 2.000 2.000 1,000 1,000 0 2004 2005 2006 2007 2008 2009 2010 2011 2012 2013 2014 June years

Indian migrant arrivals and residence approvals

Migration will turn - eventually

In the near future, a significant rebound in the number of New Zealanders leaving for Australia looks unlikely. The mood in Australia remains deeply downbeat. And though that will change eventually, a renewed exodus of New Zealanders on the scale we saw in 2011, when the mining boom was in full swing and quake-shocked Cantabrians were leaving New Zealand, looks very remote. We've assumed that the net outflow of New Zealanders will stay low through 2016, rising to a more normal 24,000 a year by the end of the decade. A slowdown in the net inflow of overseas migrants looks more likely. The number coming in now appears to be reaching a peak, and with so many on temporary visas, the number leaving should start rising fairly soon as their visas start expiring.² Statistics New Zealand doesn't break down migrant departures by visa type, but historically about a third of foreign migrants (excluding the small number of Australians, who don't need a visa) have eventually left, with the number of departures spiking after about two years.

Quarterly arrivals and departures of foreign migrants



It's difficult to say whether recent migrants' desire to stay will be any different – we'd expect recent work migrants to be more transient, but recent international students to be more likely to stay. However, we think their *ability* to stay will face a number of constraints of the next few years.

One constraint is the approval process for residence visas. The approval process favours applicants with existing employment in New Zealand – and finding paid work will become harder as the economy slows. In addition, Immigration New Zealand's residence approval targets have been essentially unchanged at 45,000 – 50,000 a year for more than a decade now, and are well below the current net inflow of foreign migrants.³ These planning targets regulate the pools for expressions of interest in residence applications. So if the net inflow of foreign migrants continues at its current rate of more than 60,000 a year, we'd expect a growing waiting list of frustrated residence applicants to result.

A second potential constraint is physical. In our recent Bulletin, *Outlook for Auckland Residential Construction* (http://www.westpac.co.nz/assets/Business/Economic-Updates/2015/Bulletins-2015/Outlook-for-Aucklandresidential-construction-August-2015.pdf), we estimate that Auckland has the capacity to provide about 11,000 extra dwellings a year – enough to house an extra 27,000 people a year. But Auckland's population grew by 34,000 in 2014, and probably even faster this year. We see this as unsustainable – the resulting housing shortage would eventually see people leaving, either to other parts of New Zealand or offshore.

² The duration of work visas varies from one year for working holidays and lower-skilled jobs, to five years for some high-skilled jobs. Student visas typically last as long as the course of study, with international students wanting to transition to residence typically working in New Zealand for a couple of years first.

 3 The current target is 90,000 – 100,000 over the two years to June 2016.



For these reasons, we expect a fairly sharp slowdown in net immigration of foreign citizens over the next few years - to about 41,000 a year, which would be consistent with residence approvals maintaining last decade's average of about 45,000 a year.⁴ Assuming that Auckland continues to receive a similar share of population growth as in the past, that slowdown is also consistent with the 11,000 houses a year we think the city can feasibly build.

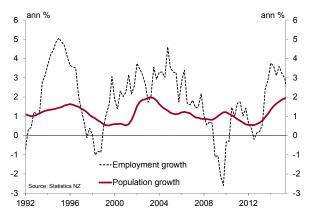
All in all, this implies that net migration will remain close to 50,000 next year, but slow to less than 15,000 by 2018. By the standards of previous migration downturns - notably in 2011 - this is clearly a 'soft landing'.

This won't stop unemployment from rising

There has been much debate about whether high levels of net migration have been one of the reasons for New Zealand's relatively high unemployment and low inflation over the last few years.

Rapid population growth has clearly played a role in alleviating labour shortages. Compared to the mid-1990s or the early 2000s, migration picked up much earlier in the economic cycle this time around. Our analysis suggests this this has largely been due to offshore developments, notably the timing of the Australian economic slowdown.5

Growth in employment and working-age population



The flipside of this is that an ongoing lack of job opportunities overseas will limit the degree to which slowing population growth can help absorb an economic downturn. In practical terms that means rising unemployment - over the next year we expect the unemployment rate to rise to 6.5%, as slower jobs growth meets continued rapid population growth.

It won't eliminate the need for more building in Auckland

Of course population growth has also added to demand, particularly for housing in Auckland. But the mix of migrants has been different than in previous decades, with a much greater proportion of people arriving in their twenties, and fewer children. For the time being that may well have put proportionately less demand on the housing stock. For example, we'd expect students and temporary workers in their twenties to be more likely to live in shared accommodation.

But for those migrants that settle in New Zealand permanently and have children, that's probably not going to stay that way.6 In our analysis of Auckland housing needs, we've assumed that the number of people per Auckland dwelling gradually falls back to 2008 levels, which is closer to the average of the previous two decades. Achieving that goal will still require a significant ramp-up in building, even if population growth slows back to the more average levels we expect - from less than 9,000 houses a year currently, to the 11,000 we see as feasible.

It could come as a disappointment to some

That said, our migration forecasts do envisage a significant slowdown from current levels, and are more conservative than some others. In particular, as we explain in Outlook for Auckland residential construction, they are much closer to Statistics New Zealand's median population projections than to the higher-growth scenario forming the basis for the Auckland Council's Proposed Auckland Unitary Plan.

These differences in population growth are material. They imply quite different building needs - about 13,000 houses in Auckland a year under the Unitary Plan, compared to our 11,000.

There is also a risk that slowing population growth proves a disappointment to some over-optimistic property investors. As we explain in our recent article A new take on the Auckland housing market (http://www.westpac.co.nz/assets/Business/ Economic-Updates/2015/Monthly-Files-2015/NZ-Home-Truths-Special-Edition-14-May-2015.pdf) we see the drivers of recent house price increases as largely speculative - the degree to which prices have risen can't be explained on the basis of existing housing shortages alone. In our view, a key driver of this speculation is the view that rising demand for housing will be bet by increasing intensification of existing land, driving land prices up. Along with a slowing economy, a slowdown in migration could challenge property investors' confidence over the next few years.

Felix Delbrück Senior Economist



⁴ The difference reflects the fact that not all migrants with residence visas are literally permanent – research has found that about 25% leave after five years (http://www.mbie.govt.nz/ publications-research/research/migrants-settlement/how-permanent-is-permanent-migration.pdf).

⁵ There's also been debate about whether the recent mix of migrants has boosted labour supply to an unusual extent. We're sceptical, though it's probably been relevant for some lower-skilled jobs. Most students and people on working holidays are restricted in terms of the work they can do, and their participation in the workforce is probably lower than for local people of the same age. Research has found little evidence that migrants on temporary visas have a negative impact on employment or wage outcomes among the wide population (http://www.mbie govt.nz/publications-research/research/migrants—economic-impacts/rise-of-temporary-migration-in-NZ-and-its-Impact-on-the-Labour-Market2013. pdf?bcsi_scan_fd93d4a7849f1fff=0&bcsi_scan_filename=rise-of-temporary-migration-in-NZ-and-its-Impact-on-the-Labour-Market2013.pdf).

⁶ Research from the last decade has found that the income gap and the home ownership gap between migrants and the locally born population narrows significantly within a decade. http://www.mbie.govt.nz/publications-research/research/migrants—economic-impacts/Imainz.pdf http://www.mbie.govt.nz/publications-research/research/migrants—economic-impacts/the-economic-impact-immigration-on-housing-in-nz-1991-2016.pdf

Westpac economics team contact details

Dominick Stephens, Chief Economist +64 9 336 5671

Michael Gordon, Senior Economist +64 9 336 5670

Felix Delbrück, Senior Economist +64 9 336 5668

Satish Ranchhod, Senior Economist +64 9 336 5669

David Norman, Industry Economist +64 9 336 5656

Any questions email: economics@westpac.co.nz

Disclaimer

Things you should know: Each time someone visits our site, data is captured so that we can accurately evaluate the quality of our content and make improvements for you. We may at times use technology to capture data about you to help us to better understand you and your needs, including potentially for the purposes of assessing your individual reading habits and interests to allow us to provide suggestions regarding other reading material which may be suitable for you.

If you are located in Australia, this material and access to this website is provided to you solely for your own use and in your own capacity as a wholesale client of Westpac Institutional Bank being a division of Westpac Banking Corporation ABN 33 007 457 141 AFSL 233714 ('Westpac'). If you are located outside of Australia, this material and access to this website is provided to you as outlined below.

This material and this website contain general commentary only and does not constitute investment advice. Certain types of transactions, including those involving futures, options and high yield securities give rise to substantial risk and are not suitable for all investors. We recommend that you seek your own independent legal or financial advice before proceeding with any investment decision. This information has been prepared without taking account of your objectives, financial situation or needs. This material and this website may contain material provided by third parties. While such material is published with the necessary permission none of Westpac or its related entities accepts any responsibility for the accuracy or completeness of any such material. Although we have made every effort to ensure the information is free from error, none of Westpac or its related entities warrants the accuracy, adequacy or completeness of the information, or otherwise endorses it in any way. Except where contrary to law, Westpac and its related entities intend by this notice to exclude liability for the information. The information is subject to change without notice and none of Westpac or its related entities is under any obligation to update the information or correct any inaccuracy which may become apparent at a later date. The information contained in this material and this website does not constitute an offer, a solicitation of an offer, or an inducement to subscribe for, purchase or sell any financial instrument or to enter a legally binding contract. Past performance is not a reliable indicator of future performance. The forecasts given in this material and this website are predictive in character. Whilst every effort has been taken to ensure that the assumptions on which the forecasts are based are reasonable, the forecasts may be affected by incorrect assumptions or by known or unknown risks and uncertainties. The ultimate outcomes may differ substantially from these forecasts.

Transactions involving carbon give rise to substantial risk (including regulatory risk) and are not suitable for all investors. We recommend that you seek your own independent legal or financial advice before proceeding with any investment decision. This information has been prepared without taking account of your objectives, financial situation or needs. Statements setting out a concise description of the characteristics of carbon units, Australian carbon credit units and eligible international emissions units (respectively) are available at www.cleanenergyregulator.gov.au as mentioned in section 202 of the Clean Energy Act 2011, section 162 of the Carbon Credits (Carbon Farming Initiative) Act 2011 and section 61 of the Australian National Registry of Emissions Units Act 2011. You should consider each such statement in deciding whether to acquire, or to continue to hold, any carbon unit, Australian carbon credit unit or eligible international emissions unit.

Additional information if you are located outside of Australia

New Zealand: The current disclosure statement for the New Zealand division of Westpac Banking Corporation ABN 33 007 457 141 or Westpac New Zealand Limited can be obtained at the internet address www.westpac.co.nz. Westpac Institutional Bank products and services are provided by either Westpac Banking Corporation ABN 33 007 457 141 incorporated in Australia (New Zealand division) or Westpac New Zealand Limited. For further information please refer to the Product Disclosure Statement (available from your Relationship Manager) for any product for which a Product Disclosure Statement is required, or applicable customer agreement. Download the Westpac NZ QFE Group Financial Advisers Act 2008 Disclosure Statement at www.westpac.co.nz.

China, Hong Kong, Singapore and India: Westpac Singapore Branch holds a wholesale banking licence and is subject to supervision by the Monetary Authority of Singapore. Westpac Hong Kong Branch holds a banking license and is subject to supervision by the Hong Kong Monetary Authority. Westpac Hong Kong branch also holds a license issued by the Hong Kong Securities and Futures Commission (SFC) for Type 1 and Type 4 regulated activity.

Disclaimer continued

Westpac Shanghai and Beijing Branches hold banking licenses and are subject to supervision by the China Banking Regulatory Commission (CBRC). Westpac Mumbai Branch holds a banking license from Reserve Bank of India (RBI) and subject to regulation and supervision by the RBI.

U.K.: Westpac Banking Corporation is registered in England as a branch (branch number BR000106), and is authorised and regulated by the Australian Prudential Regulatory Authority in Australia. WBC is authorised in the United Kingdom by the Prudential Regulation Authority. WBC is subject to regulation by the Financial Conduct Authority and limited regulation by the Prudential Regulation Authority in the United Kingdom. Details about the extent of our regulation by the Prudential Regulation Authority are available from us on request. Westpac Europe Limited is a company registered in England (number 05660023) and is authorised by the Prudential Regulation Authority and regulated by the Financial Conduct Authority and the Prudential Regulation Authority. This material and this website and any information contained therein is directed at a) persons who have professional experience in matters relating to investments falling within Article 19(1) of the Financial Services Act 2000 (Financial Promotion) Order 2005 or (b) high net worth entities, and other persons to whom it may otherwise be lawfully communicated, falling within Article 49(1) of the Order (all such persons together being referred to as "relevant persons"). The investments to which this material and this website relates are only available to and any invitation, offer or agreement to subscribe, purchase or otherwise acquire such investments will be engaged in only with, relevant persons. Any person who is not a relevant person should not act or rely upon this material and this website or any of its contents. In the same way, the information contained in this material and this website is intended for "eligible counterparties" and "professional clients" as defined by the rules of the Financial Services Authority and is not intended for "retail clients". With this in mind, Westpac expressly prohibits you from passing on the information in this material and this website to any third party. In particular this material and this website. website content and, in each case, any copies thereof may not be taken. transmitted or distributed, directly or indirectly into any restricted jurisdiction.

U.S.: Westpac operates in the United States of America as a federally licensed branch, regulated by the Office of the Comptroller of the Currency. Westpac is also registered with the US Commodity Futures Trading Commission ("CFTC") as a Swap Dealer, but is neither registered as, or affiliated with, a Futures Commission Merchant registered with the US CFTC. Westpac Capital Markets, LLC ('WCM'), a wholly-owned subsidiary of Westpac, is a broker-dealer registered under the U.S. Securities Exchange Act of 1934 ('the Exchange Act') and member of the Financial Industry Regulatory Authority ('FINRA'). This communication is provided for distribution to U.S. institutional investors in reliance on the exemption from registration provided by Rule 15a-6 under the Exchange Act and is not subject to all of the independence and disclosure standards applicable to debt research reports prepared for retail investors in the United States. WCM is the U.S. distributor of this communication and accepts responsibility for the contents of this communication. If you would like to speak to someone regarding any security mentioned herein, please contact WCM on +1 212 389 1269. All disclaimers set out with respect to Westpac apply equally to WCM.

Investing in any non-U.S. securities or related financial instruments mentioned in this communication may present certain risks. The securities of non-U.S. issuers may not be registered with, or be subject to the regulations of, the SEC in the United States. Information on such non-U.S. securities or related financial instruments may be limited. Non-U.S. companies may not be subject to audit and reporting standards and regulatory requirements comparable to those in effect in the United States. The value of any investment or income from any securities or related derivative instruments denominated in a currency other than U.S. dollars is subject to exchange rate fluctuations that may have a positive or adverse effect on the value of or income from such securities or related derivative instruments.

The author of this communication is employed by Westpac and is not registered or qualified as a research analyst, representative, or associated person under the rules of FINRA, any other U.S. self-regulatory organisation, or the laws, rules or regulations of any State. Unless otherwise specifically stated, the views expressed herein are solely those of the author and may differ from the information, views or analysis expressed by Westpac and/or its affiliates.

For the purposes of Regulation AC only: Each analyst whose name appears in this report certifies that (1) the views expressed in this report accurately reflect the personal views of the analyst about any and all of the subject companies and their securities and (2) no part of the compensation of the analyst was, is, or will be, directly or indirectly related to the specific views or recommendations in this report.