

Mixed messages

With New Zealanders gradually heading home from beaches and holiday spots around the country, the flow of data measuring activity in the New Zealand economy has resumed. Last week was a busy one, with some mixed messages emerging on how the New Zealand economy is tracking as we head into 2019. Separately, likely changes to Reserve Bank regulations have led us to tweak the projected pace of OCR hikes in the early 2020s. But that's a long way off yet.

The pace of GDP growth has gradually decelerated over the last couple of years and is currently trundling along at around 3%. While the 0.3% growth recorded in the September quarter disappointed relative to expectations, we think 2019 will see a temporary pickup in the pace of activity on the back of a short-lived pickup in the housing market, a lift in government spending and renewed growth in homebuilding. However, it's fair to say there's been mixed messages emerging from data released over the first couple of weeks of 2019.

On the soft side, electronic card spending data showed consumers kept a tight rein on their spending over the Christmas period. Electronic card spending shrank 2.3% in the month with core (non-fuel) spending down 1.5%. That's much weaker than we were expecting. We're a little suspicious of the extent of weakness in durable spending (where Stats NZ has had issues collecting data in the past) but we wouldn't entirely discount the possibility that the soft December data genuinely reflect a cooling in households' spending appetites. Indeed we would note that the weakness wasn't entirely attributed to durables spending. Spending on other categories, including apparel and hospitality was soft, and there was also a drop in online spending.

Also coming out on the softer side of the ledger last week was December housing market activity. REINZ data showed house sales fell sharply with house sales are now running

around 10% lower than a year ago on our estimates. A look at the regional breakdown suggests that the foreign buyer ban (which came into force in October) has played an important role in the fall. The big drop in sales this month was concentrated Auckland, where seasonally adjusted sales dropped 20% in December from a month earlier, and to a lesser extent in Wellington and Christchurch. That matches where foreign buyers are most active (Queenstown Lakes has a high proportion of foreign buyers, but these are often Australians who are exempt from the ban). With a drop in house sales usually a pretty reliable precursor to weaker prices, there's a risk that we could see house prices in Auckland start falling again in the next few months.

However, the foreign buyer ban is not the only game in town when it comes to the housing market. Indeed for some months now we've been expecting to see a modest and temporary pickup in the housing market in the early part of 2019 on the back of the late-2018 drop in fixed mortgage rates and looser LVR lending restrictions from January 1. House prices are rising rapidly and even accelerating in Otago and Southland, and that's even before the full force of the LVR and mortgage rate changes are felt.

On the more positive side of the ledger last week were a suite of confidence surveys. The influential Quarterly Survey of Business Opinion (QSBO) lifted from a nine year low in the December quarter, with firms noticeably less pessimistic

Mixed messages continued

about the outlook for the economy over the year ahead. What's more they also provided a more upbeat assessment of their own activity over recent months.

Although concern about the extreme downside risks to growth posed by plunging business confidence have dissipated somewhat lately, it's still worth noting that despite the improvement in confidence in the December quarter, the most useful gauges from the survey still suggest some downside risk to our forecast of 0.8% GDP growth in Q4. And it wasn't all good news for businesses coming out of the QSBO. In particular, profit margins remain under pressure with firms struggling to pass rising costs onto their customers.

Both firms and workers are reporting a tightening labour market. Firms reported difficulty finding both skilled and unskilled labour increased further in the December quarter which chimes with the Westpac McDermott Miller Employment Confidence Index reaching its highest level since early 2008 in the December quarter.

Rounding off the suite of upbeat confidence reports, was a widespread improvement in regional confidence in December. The Westpac McDermott Miller Regional

Economic Confidence Index improved across all 11 regions surveyed, with optimists now outnumbering pessimists even in Auckland. Strong rural incomes have been supporting regional confidence in many parts of the country of late and there was further positive news on that front this week. A series of stronger than expected dairy auctions has seen us nudge up our milk price forecast for this season to \$6.30 KgMs (previously \$6.10).

The final development worth a mention this week is a slight tweak to our projected timing of OCR hikes in the early 2020s. We're now predicting a slightly slower pace of OCR hikes at this horizon following the Reserve Bank's announcement late last year of proposed changes to the amount of capital New Zealand banks are required to hold. For those interested in the topic we published an in depth analysis of the impact of the changes1 but the key point is that higher capital requirements will lead to a combination of upward pressure on bank lending rates, downward pressure on bank deposit rates, lower GDP and lower return on equity for bank shareholders. The RBNZ would soften the impact of some of these changes via a lower OCR than otherwise. But all this is a long way into the future. We still expect the first OCR hike will be in November 2020.

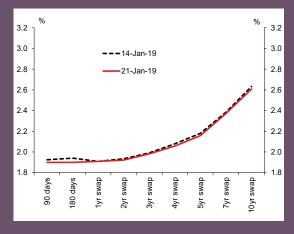
Fixed vs Floating for mortgages

Fixed-term mortgage rates fell sharply during spring, but have now settled down. From here, we expect slowly. This means that retail fixed mortgage rates are more likely to rise than fall, although there are uncertainties around any forecast.

One-year fixed rates are currently the lowest on offer, and appear to offer good value to borrowers. However, longer-term rates offer security against the possibility of mortgage rates rising more rapidly than expected in the future.

Floating mortgage rates usually work out to be more floating may still be the preferred option for those who

NZ interest rates



¹ Available here: https://www.westpac.co.nz/assets/Business/Economic-Updates/2019/Bulletins-2019/Bank-Capital-Requirements-January-2019.pdf

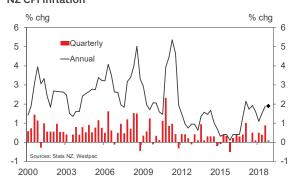
The week ahead

NZ Q4 CPI

Jan 23, Last: 0.9%, Westpac f/c: 0.1%, Mkt f/c: 0.0%

- We expect a 0.1% rise in the Consumer Price Index for the December quarter, which would maintain annual inflation at 1.9%.
- The recent volatility in fuel prices will end up having little bearing on the December quarter figures, with the average price over the quarter close to unchanged.
- While we expect headline inflation to come in a little below the Reserve Bank's November MPS forecast, that's entirely due to the subsequent drop in fuel prices. In contrast, we think underlying inflation will be stronger than the RBNZ's forecast, reflecting the tightening labour market and the lower New Zealand dollar.

NZ CPI inflation

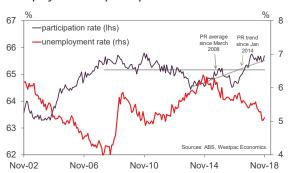


Aus Dec Labour Force Survey - Employment '000

Jan 24, Last: 37.0k, WBC f/c: 5k Mkt f/c: 20k, Range: 1k to 30k

- Employment was holding a solid pace of growth into year-end with a robust 37.0k gain in November. In the year, total employment lifted 286.0k or 2.3% but the six month annualised pace has lifted to 2.9%yr.
- Sample volatility has appeared of late with the ABS noting that the incoming rotation group had a higher employment to population ratio than the group it replaced while the unemployment rate of the incoming rotation group was also higher than the whole sample and the group it replaced.
- Business survey's employment indicators, and jobs ads, have eased back in the last few months but our Jobs Index is still consistent with employment growth of around 21/2%yr. Our forecast 5k gain will see a three month average gain of 23.6k (it was 25.4 in Nov) for an annual pace of 2.1%yr.

Unemployment and participation rates

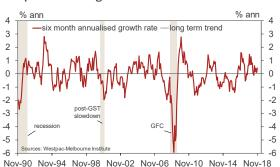


Aus Dec Westpac-MI Leading Index

Jan 23, Last: 0.43%

- The six month annualised growth rate in the Westpac-Melbourne Institute Leading Index, which indicates the likely pace of economic activity relative to trend three to nine months into the future, rose from +0.10% in October to +0.43% in November. Despite the lift, the broader picture from the measure has been of a slowing in momentum over 2018 from well above trend reads averaging 0.89% over the six months to April 2018 to a more moderately positive 0.24% average in the six months since.
- The December index is likely to show a further weakening, with notable declines in both dwelling approvals (-9.4%) and sentimentbased components (Westpac-MI Consumer Expectations Index down 5.6%). With a dip in hours worked and the yield spread narrowing as well, the Leading Index growth rate could even move into negative.

Westpac-MI Leading Index

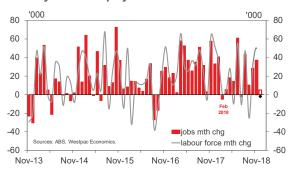


Aus Dec Labour Force Survey - Unemployment %

Jan 24, Last: 5.1%, WBC f/c: 5.1% Mkt f/c: 5.1%, Range: 5.0% to 5.1%

- In Nov there was a surprising jump in unemployment to 5.1% from 5.0% (market median was for 5.0%) due to a 0.2ppt lift in participation to 65.7% (65.69% at two decimal places) which drove a solid 49.5k gain in the labour force.
- Again, sample volatility appears to had a role with the ABS noting the unemployment rate of the incoming rotation group was higher than the whole sample and the group it replaced while the participation rate of the incoming group was higher than the group it replaced.
- With the return to more average participation we are looking for the reported participation rate to fall to 65.6%, driving a small fall in the labour force (-2k) and holding the unemployment rate flat

Volatility in both employment & labour force



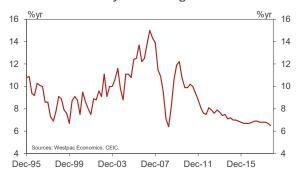
The week ahead

China Q4 GDP

Jan 21, last 6.5%yr, WBC 6.4%yr

- China's growth pulse has decelerated through 2018. However, it seems likely that the authorities' target of 6.5% growth will still be achieved, with annual growth to December forecast at 6.4% and the year-average gain expected to come in at 6.6%. In contrast, quarterly growth is likely to be 1.5% (6.0% annualised) or below, as weak investment weighs.
- Of course, as is often the case, before the Q4 detail is known, the focus has already shifted to the year to come. Growth then is most likely to be around 6.0% - in line with the anticipated Q4 quarterly outcome.
- As evinced by recent real economy partial data and the credit detail, in the months ahead, investment is likely to struggle to accelerate from its current pace. Meanwhile, the strong consumption growth of early-2018 continues to decelerate.

China real GDP slowly decelerating

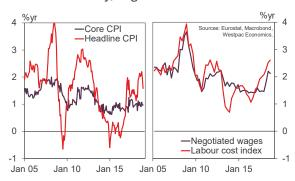


Euro Area ECB policy decision

Jan 24, deposit rate: -0.4%

- In December, the ECB ended net asset purchases and repeated the forward guidance that key policy rates will remain on hold "at least through the summer of 2019, and in any case for as long as necessary". Reinvestment of their stock of assets will be made in full "for an extended period of time past the date... [of] raising the key ECB interest rates". The ECB emphasised that guidance is "date contingent" and "state contingent" in a time of "great uncertainty"
- In 2019, the ECB remains cautiously confident. Earlier this week, Draghi gave an upbeat description of the economy. Yet, he also noted geopolitical uncertainties may continue to weigh on sentiment and drag growth below trend. The ECB will likely need further information before giving more guidance. We see a straightbat ahead of March's meeting and projection update.

Core inflation sticky; wages on the move?



New Zealand forecasts

		Quai	rterly		Annual				
Economic Forecasts	2018		2019						
% change	Sep (a)	Sep (a) Dec		Jun	2017	2018f	2019f	2020f	
GDP (Production)	0.3	0.8	0.7	0.9	3.1	2.9	3.0	3.1	
Employment	1.1	0.0	0.2	0.4	3.7	2.3	1.3	1.7	
Unemployment Rate % s.a.	3.9	4.3	4.4	4.3	4.5	4.3	4.2	4.0	
СРІ	0.9	0.1	0.3	0.5	1.6	1.9	2.0	2.1	
Current Account Balance % of GDP	-3.6	-3.9	-3.6	-3.7	-2.9	-3.9	-3.6	-3.1	

Financial Forecasts	Mar-19	Jun-19	Sep-19	Dec-19	Mar-20	Jun-20
Cash	1.75	1.75	1.75	1.75	1.75	1.75
90 Day bill	1.90	1.90	1.90	1.90	1.90	1.90
2 Year Swap	1.90	1.90	1.95	2.00	2.05	2.10
5 Year Swap	2.20	2.25	2.30	2.35	2.40	2.50
10 Year Bond	2.40	2.45	2.50	2.60	2.65	2.75
NZD/USD	0.66	0.64	0.62	0.62	0.64	0.65
NZD/AUD	0.93	0.91	0.91	0.90	0.90	0.89
NZD/JPY	75.2	73.0	71.3	70.7	71.7	71.5
NZD/EUR	0.59	0.58	0.57	0.56	0.58	0.57
NZD/GBP	0.53	0.52	0.50	0.49	0.50	0.50
TWI	73.0	71.2	69.5	68.9	70.2	70.3

2 Year Swap and 90 Day Bank Bills



NZ interest rates as at market open on 21 January 2019

Interest Rates	Current	Two weeks ago	One month ago
Cash	1.75%	1.75%	1.75%
30 Days	1.83%	1.85%	1.86%
60 Days	1.87%	1.89%	1.93%
90 Days	1.90%	1.93%	1.99%
2 Year Swap	1.92%	1.95%	1.99%
5 Year Swap	2.16%	2.18%	2.23%

NZD/USD and NZD/AUD



NZ foreign currency mid-rates as at 21 January 2019

Exchange Rates	Current	Two weeks ago	One month ago
NZD/USD	0.6753	0.6733	0.6726
NZD/EUR	0.5935	0.5901	0.5912
NZD/GBP	0.5252	0.5287	0.5316
NZD/JPY	74.14	73.04	74.70
NZD/AUD	0.9399	0.9463	0.9533
TWI	73.39	73.40	73.86

Data calendar

		Last		Westpac forecast	Risk/Comment
Mon 21					
Chn	Q4 GDP	6.5%	6.4%	6.4%	Consumption has held up g'th as investment slowed.
	Dec retail sales ytd %yr	9.1%	9.0%	-	PMI's point to weakening employment, a weight on spending.
	Dec industrial production ytd %yr	5.4%	5.3%	-	External demand will remain a negative for some time yet.
	Dec fixed asset investment ytd %yr	5.9%	6.0%	-	Looks to be stabilising.
UK	Jan Rightmove house prices	-1.5%	-	-	Economic uncertainty continuing to dampen prices, esp. in London
Int	IMF World Economic Outlook	-	-	-	Forecast update.
Tue 22					
NZ	Dec BusinessNZ PSI	53.5	-	-	Business sentiment has picked up, but remains low.
Eur	Jan ZEW survey of expectations	-21	_	-	Geopolitical uncertainties weighing on confidence.
UK	Nov ILO unemployment rate	4.1%	4.1%	-	Risk that uncertainty delays hiring.
	Dec public sector borrowing £bn	6.3	1.4	-	Borrowing requirements have remained moderate thus far.
US	Dec existing home sales	1.9%	-0.9%	-	Supply arguably still the biggest issue for sales.
Int	Davos World Economic Forum	-	-	-	From the 22nd to the 25th.
Wed 2	3				
NZ	Q4 CPI	0.9%	0.0%	0.1%	Core inflation continuing to edge higher.
Aus	Dec Westpac-MI Leading Index	0.43%	_	-	Momentum slowed in 2018. Latest component updates weak.
US	Nov FHFA house prices	0.3%	_	-	Growth remains robust.
	Jan Richmond Fed index	-8	-	-	Regional surveys have been mixed of late.
Thu 2 4					
Aus	Dec employment	37k	20k	5k	Sample volatility boosted both emp & unemp in Nov
	Dec unemployment rate	5.1%	5.1%	5.1%	we see a risk for soft emp being offset by falling part. rate.
Eur	Jan Markit manufacturing PMI flash	51.4	51.3	=	Eased back to trend over 2018
	Jan Markit services PMI flash	51.2	51.2		recent impact from gilets jaunes.
	ECB policy decision	-0.4%	-0.4%	-0.4%	Likely a straight-bat ahead of Mar meeting and projections.
US	Initial jobless claims	213k	-	-	Very low despite effect of shutdown.
	Jan Markit manufacturing PMI flash	53.8	-	-	Momentum in manufacturing has clearly slowed.
	Jan Markit services PMI flash	54.4	. –	-	Domestic demand supportive of services.
	Dec leading index	0.2%	-0.1%	-	Points to growth around trend.
	Jan Kansas City Fed index	3		-	Regional surveys have been mixed of late.
Fri 25					
NZ	Nov net migration	4660	-	4760	Annual downtrend remains in place, set to continue over 2019.
US	Dec durable goods orders	-	_	-	Data likely to be delayed owing to shutdown.
	Dec new home sales	-	-	-	Data likely to be delayed owing to shutdown.

International forecasts

Economic Forecasts (Calendar Years)	2015	2016	2017	2018f	2019f	2020f
Australia	`					
Real GDP % yr	2.5	2.8	2.4	3.0	2.4	2.8
CPI inflation % annual	1.7	1.5	1.9	1.7	1.8	1.7
Unemployment %	5.8	5.7	5.5	5.0	5.0	4.8
Current Account % GDP	-4.7	-3.1	-2.6	-2.4	-2.4	-3.0
United States						
Real GDP %yr	2.9	1.5	2.3	2.9	2.5	2.1
Consumer Prices %yr	0.1	1.4	2.1	2.4	1.9	1.9
Unemployment Rate %	5.3	4.9	4.4	3.9	3.6	3.6
Current Account %GDP	-2.3	-2.3	-2.3	-2.6	-2.5	-2.4
Japan						
Real GDP %yr	1.4	0.9	1.7	0.9	0.8	0.7
Euro zone						
Real GDP %yr	2.1	1.8	2.5	1.9	1.5	1.5
United Kingdom						
Real GDP %yr	2.3	1.8	1.7	1.3	1.4	1.4
China						
Real GDP %yr	6.9	6.7	6.9	6.4	6.1	6.0
East Asia ex China						
Real GDP %yr	3.8	3.9	4.5	4.3	4.1	4.1
World						
Real GDP %yr	3.5	3.2	3.8	3.8	3.5	3.5
Forecasts finalised 12 December 2018						

Interest Rate Forecasts	Latest	Dec-18	Mar-19	Jun-19	Sep-19	Dec-19	Jun-20	Dec-20
Australia								
Cash	1.50	1.50	1.50	1.50	1.50	1.50	1.50	1.50
90 Day BBSW	2.07	1.93	1.91	1.90	1.90	1.87	1.85	1.83
10 Year Bond	2.33	2.50	2.60	2.80	2.70	2.60	2.60	2.50
International								
Fed Funds	2.375	2.625	2.875	3.125	3.125	3.125	3.125	3.125
US 10 Year Bond	2.75	3.00	3.20	3.40	3.10	3.00	2.90	2.80
ECB Deposit Rate	-0.40	-0.40	-0.40	-0.30	-0.20	-0.10	0.00	0.20

Exchange Rate Forecasts	Latest	Dec-18	Mar-19	Jun-19	Sep-19	Dec-19	Jun-20	Dec-20
AUD/USD	0.7202	0.71	0.70	0.68	0.69	0.71	0.73	0.74
USD/JPY	109.29	114	114	115	114	112	110	106
EUR/USD	1.1397	1.11	1.10	1.09	1.10	1.11	1.14	1.20
AUD/NZD	1.0639	1.08	1.09	1.10	1.11	1.11	1.12	1.11

Contact the Westpac economics team

Dominick Stephens, Chief Economist +64 9 336 5671 Michael Gordon, Senior Economist +64 9 336 5670 Satish Ranchhod, Senior Economist +64 9 336 5668 Anne Boniface, Senior Economist +64 9 336 5669 Paul Clark, Industry Economist +64 9 336 5656 Any questions email: economics@westpac.co.nz

Past performance is not a reliable indicator of future performance. The forecasts given in this document are predictive in character. Whilst every effort has been taken to ensure that the assumptions on which the forecasts are based are reasonable, the forecasts may be affected by incorrect assumptions or by known or unknown risks and uncertainties. The ultimate outcomes may differ substantially from these forecasts.

Disclaimer

Things you should know

Westpac Institutional Bank is a division of Westpac Banking Corporation ABN 33 007 457 141 ('Westpac').

This material contains general commentary, and market colour. The material does not constitute investment advice. Certain types of transactions, including those involving futures, options and high vield securities give rise to substantial risk and are not suitable for all investors. We recommend that you seek your own independent legal or financial advice before proceeding with any investment decision. This information has been prepared without taking account of your objectives, financial situation or needs. This material may contain material provided by third parties. While such material is published with the necessary permission none of Westpac or its related entities accepts any responsibility for the accuracy or completeness of any such material. Although we have made every effort to ensure the information is free from error, none of Westpac or its related entities warrants the accuracy, adequacy or completeness of the information, or otherwise endorses it in any way. Except where contrary to law, Westpac and its related entities intend by this notice to exclude liability for the information. The information is subject to change without notice and none of Westpac or its related entities is under any obligation to update the information or correct any inaccuracy which may become apparent at a later date. The information contained in this material does not constitute an offer, a solicitation of an offer, or an inducement to subscribe for, purchase or sell any financial instrument or to enter a legally binding contract. Past performance is not a reliable indicator of future performance. Whilst every effort has been taken to ensure that the assumptions on which the forecasts are based are reasonable, the forecasts may be affected by incorrect assumptions or by known or unknown risks and uncertainties. The ultimate outcomes may differ substantially from these forecasts

Country disclosures

Australia: Westpac holds an Australian Financial Services Licence (No. 233714). This material is provided to you solely for your own use and in your capacity as a wholesale client of Westpac.

New Zealand: In New Zealand, Westpac Institutional Bank refers to the brand under which products and services are provided by either Westpac or Westpac New Zealand Limited ("WNZL"). Any product or service made available by WNZL does not represent an offer from Westpac or any of its subsidiaries (other than WNZL). Neither Westpac nor its other subsidiaries guarantee or otherwise support the performance of WNZL in respect of any such product. The current disclosure statements for the New Zealand branch of Westpac and WNZL can be obtained at the internet address www. westpac.co.nz. For further information please refer to the Product Disclosure Statement (available from your Relationship Manager) for any product for which a Product Disclosure Statement is required, or applicable customer agreement. Download the Westpac NZ QFE Group Financial Advisers Act 2008 Disclosure Statement at www.westpac.co.nz.

China, Hong Kong, Singapore and India: This material has been prepared and issued for distribution in Singapore to institutional investors, accredited investors and expert investors (as defined in the applicable Singapore laws and regulations) only. Recipients in Singapore of this material should contact Westpac Singapore Branch in respect of any matters arising from, or in connection with, this material. Westpac Singapore Branch holds a wholesale banking licence and is subject to supervision by the Monetary Authority of Singapore. Westpac Hong Kong Branch holds a banking license and is subject to supervision by the Hong Kong Monetary Authority. Westpac Hong Kong branch also holds a license issued by the Hong Kong Securities and Futures Commission (SFC) for Type 1 and Type 4 regulated activities. This material is intended only to "professional investors" as defined in the Securities and Futures Ordinance and any rules made under that Ordinance. Westpac Shanghai and Beijing Branches hold banking licenses and are subject to supervision by the China Banking Regulatory Commission (CBRC). Westpac Mumbai Branch holds a banking license from Reserve Bank of India (RBI) and subject to regulation and supervision by the RBI.

UK: The contents of this communication, which have been prepared by and are the sole responsibility of Westpac Banking Corporation London and Westpac Europe Limited. Westpac (a) has its principal place of business in the United Kingdom at Camomile Court, 23 Camomile Street, London EC3A 7LL, and is registered at Cardiff in

Disclaimer continued

the UK (as Branch No. BR00106), and (b) authorised and regulated by the Australian Prudential Regulation Authority in Australia. Westpac is authorised in the United Kingdom by the Prudential Regulation Authority. Westpac is subject to regulation by the Financial Conduct Authority and limited regulation by the Prudential Regulation Authority. Details about the extent of our regulation by the Prudential Regulation Authority are available from us on request. Westpac Europe Limited is a company registered in England (number 05660023) and is authorised by the Prudential Regulation Authority and regulated by the Financial Conduct Authority and the Prudential Regulation Authority.

This communication is being made only to and is directed at (a) persons who have professional experience in matters relating to investments who fall within Article 19(5) of the Financial Services and Markets Act 2000 (Financial Promotion) Order 2005 (the "Order") or (b) high net worth entities, and other persons to whom it may otherwise lawfully be communicated, falling within Article 49(2)(a) to (d) of the Order (all such persons together being referred to as "relevant persons"). Any person who is not a relevant person should not act or rely on this communication or any of its contents. The investments to which this communication relates are only available to and any invitation, offer or agreement to subscribe, purchase or otherwise acquire such investments will be engaged in only with, relevant persons. Any person who is not a relevant person should not act or rely upon this communication or any of its contents. In the same way, the information contained in this communication is intended for "eligible counterparties" and "professional clients" as defined by the rules of the Financial Conduct Authority and is not intended for "retail clients". With this in mind, Westpac expressly prohibits you from passing on the information in this communication to any third party. In particular this communication and, in each case, any copies thereof may not be taken, transmitted or distributed, directly or indirectly into any restricted jurisdiction. This communication is made in compliance with the Market Abuse Regulation (Regulation(EU) 596/2014).

Investment Recommendations Disclosure

The material may contain investment recommendations, including information recommending an investment strategy. Reasonable steps have been taken to ensure that the material is presented in a clear, accurate and objective manner, Investment Recommendations for Financial Instruments covered by MAR are made in compliance with Article 20 MAR. Westpac does not apply MAR Investment Recommendation requirements to Spot Foreign Exchange which is out of scope for MAR

Unless otherwise indicated, there are no planned updates to this Investment Recommendation at the time of publication. Westpac has no obligation to update, modify or amend this Investment Recommendation or to notify the recipients of this Investment Recommendation should any information, including opinion, forecast or estimate set out in this Investment Recommendation change or subsequently become inaccurate.

Westpac will from time to time dispose of and acquire financial instruments of companies covered in this Investment Recommendation as principal and act as a market maker or liquidity provider in such financial instruments.

Westpac does not have any proprietary positions in equity shares of issuers that are the subject of an investment recommendation.

Westpac may have provided investment banking services to the issuer in the course of the past 12 months.

Westpac does not permit any issuer to see or comment on any investment recommendation prior to its completion and distribution. Individuals who produce investment recommendations are not permitted to undertake any transactions in any financial instruments or derivatives in relation to the issuers covered by the investment recommendations they produce.

Westpac has implemented policies and procedures, which are designed to ensure conflicts of interests are managed consistently and appropriately, and to treat clients fairly.

The following arrangements have been adopted for the avoidance and prevention of conflicts in interests associated with the provision of investment recommendations.

- (i) Chinese Wall/Cell arrangements;
- (ii) physical separation of various Business/Support Units;
- (iii) and well defined wall/cell crossing procedures;
- (iv) a "need to know" policy;
- (v) documented and well defined procedures for dealing with conflicts of interest;
- (vi) steps by Compliance to ensure that the Chinese Wall/Cell arrangements remain effective and that such arrangements are adequately monitored.

U.S.: Westpac operates in the United States of America as a federally licensed branch, regulated by the Office of the Comptroller of the Currency. Westpac is also registered with the US Commodity Futures $\,$ Trading Commission ("CFTC") as a Swap Dealer, but is neither registered as, or affiliated with, a Futures Commission Merchant registered with the US CFTC. Westpac Capital Markets, LLC ('WCM'), a wholly-owned subsidiary of Westpac, is a broker-dealer registered under the U.S. Securities Exchange Act of 1934 ('the Exchange Act') and member of the Financial Industry Regulatory Authority ('FINRA'). This communication is provided for distribution to U.S. institutional investors in reliance on the exemption from registration provided $% \left(1\right) =\left(1\right) \left(1\right) \left$ by Rule 15a-6 under the Exchange Act and is not subject to all of the independence and disclosure standards applicable to debt research reports prepared for retail investors in the United States. WCM is the U.S. distributor of this communication and accepts responsibility for the contents of this communication. All disclaimers set out with respect to Westpac apply equally to WCM. If you would like to speak to someone regarding any security mentioned herein, please contact WCM on +1 212 389 1269. All disclaimers set out with respect to Westpac apply equally to WCM.

Investing in any non-U.S. securities or related financial instruments mentioned in this communication may present certain risks. The securities of non-U.S. issuers may not be registered with, or be subject to the regulations of, the SEC in the United States. Information on such non-U.S. securities or related financial instruments may be limited. Non-U.S. companies may not subject to audit and reporting standards and regulatory requirements comparable to those in effect in the United States. The value of any investment or income from any securities or related derivative instruments denominated in a currency other than U.S. dollars is subject to exchange rate fluctuations that may have a positive or adverse effect on the value of or income from such securities or related derivative instruments

The author of this communication is employed by Westpac and is not registered or qualified as a research analyst, representative, or associated person under the rules of FINRA, any other U.S. selfregulatory organisation, or the laws, rules or regulations of any State. Unless otherwise specifically stated, the views expressed herein are solely those of the author and may differ from the information, views or analysis expressed by Westpac and/or its affiliates.