

Shifting sentiment?

Last week was relatively quiet on the NZ data calendar. Broad-based strength in NZ export commodity prices supported another lift in the commodity price index, while whole milk powder prices unexpectedly ticked higher in the latest GlobalDairyTrade auction. Looking ahead to this week, we will get a read on how businesses sentiment is faring as the dust settles following the change of Government. Anecdotally, changes to labour laws and challenges finding the right staff remain key concerns for firms.

Commodity prices rose 1.2% in March, bringing prices to their highest level since 2014. For the rural sector, and the New Zealand economy more broadly, the real positive is the widespread nature of the strength in prices. Beef, lamb, seafood, horticulture and forestry prices are all at robust levels. And while dairy prices aren't at the front of the pack, recent dairy auctions have shown a lift in whole milk powder prices (a key determinant of the farmgate milk price). Last week's result was a little stronger than we had pencilled in, pushing whole milk powder prices to the highest level since January, and supporting the firm \$6.55 payout forecast for the current season.

The highlight for this week is likely to be the release of NZIER's latest Quarterly Survey of Business Opinion (QSBO). This is probably the most comprehensive read we get on the mood of New Zealand businesses. It's a useful indicator of how economic activity is shaping up in the first quarter of the year, and also gives us a read on demand for labour and capacity pressures both in the broader economy and the labour market.

Business confidence plunged in the wake of last year's election and change of government. Although monthly surveys of business confidence have shown some improvement, the level of confidence certainly remains well below levels seen prior to the election. When asked about the outlook for their own businesses however, firms are more upbeat. While the own activity measures in business confidence have also eased since the election, the fall has not been nearly as dramatic. Evidently, firms are much more confident in their own ability to continue to operate given the new political backdrop, than they are in the economy more broadly to adapt to the change.

Our view is that the more pessimistic outlook for the broader economy will lead firms to think twice about their forthcoming investment and hiring decisions. Anecdotally, the cloud of uncertainty surrounding how some of the Government's policies will be implemented has been relatively slow to clear. For example, firms cite the slow passage of the Employment Relations Amendment Bill (which amongst other things abolishes the 90 day trial period for workers at firms with more than 20 employees and introduces measures designed to allow unions better access to workers) as one source of lingering uncertainty. Questions over just what industry-wide fair pay agreements will entail also remain unresolved for some.

As a consequence of the drop in business confidence, our macroeconomic forecasts incorporate both a lull in business investment and slower growth in employment over the course of 2018 as firms wait for some of this uncertainty to dissipate. Workers seem to agree, with a slight drop in the Employment Expectations component of the latest Westpac McDermott Miller Employment Confidence Survey.

Shifting sentiment?... continued

Of course changes to labour laws and the Government's policy of targeting a \$20/hr minimum wage also come at a point in the economic cycle when firms are reporting significant challenges in sourcing both skilled and unskilled labour. In the QSBO these measures of difficulty finding labour have been trending into 'tighter' territory, most notably since around 2015, and we will be keeping a close eye on how these measures evolve in this week's release. Generally, the more difficult it becomes for firms to find the right person for the job, the more pressure we eventually expect to see on wage rates as firms are forced to pay up to attract the staff they need.

Aside from these standard market forces that play a role in setting wages, the government also plays its part by setting the minimum wage. The new Government's policy is to target a minimum wage of \$20/hour by April 2021 (economic conditions permitting). The first step down the pathway to achieving this goal came through on 1 April, when the minimum wage rose from \$15.75/hr to \$16.50.

Increases to minimum wages have generally outpaced inflation over time. And this year's 4.8% increase is not that much bigger than we've seen in recent years. However, the

planned increases over the coming three years are more significant. We expect around 18% of the workforce will be captured by the minimum wage by the time it reaches \$20/ hr in 2021.¹ Anecdotally firms' concerns about minimum wage increases extend beyond simply the headline figure. Other workers who are paid a little above the minimum wage are likely to also get an increase in order to maintain relative wage differentials. Compared to other countries, New Zealand's minimum wage is high relative to the average wage, meaning changes to the minimum wage impact a relatively large share of the workforce (a share that will increase even more as the minimum wage heads towards \$20).

The flow on effect on inflation of changes to the minimum wage will depend on the extent to which firms can pass on cost increases. This will vary across industries and with the state of the labour market more generally. A minimum wage hike is unlikely to spark a wage-price spiral on its own, but if this trend was already underway, it could be exacerbated by the change. To this end, this week's QSBO will give us an update on how firms' cost pressures and pricing intentions have evolved over the last three months.

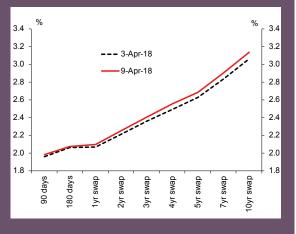
 $^{\rm t} {\rm We}$ will have further detail on how the minimum wage changes impact on wages and inflation in a forthcoming bulletin.

Fixed vs Floating for mortgages

For borrowers with a deposit of 20% or more, the best value lies in the two-year rate or shorter fixed terms. Three-to-five-year rates seem high relative to where we think short-term rates are going to go over that time. Some lending and deposit rates have been falling recently, so it may be worth waiting to see if there are further modest reductions in fixed-term rates.

Floating mortgage rates usually work out to be more expensive for borrowers than short-term fixed rates such as the six-month rate. However, floating may still be the preferred option for those who require flexibility in their repayments.

NZ interest rates



The week ahead

NZ Q1 Survey of Business Opinion

Apr 10, Domestic trading activity - Last: +18

- Business confidence fell sharply in the December quarter as firms became more nervous about the outlook for the broader economy in the wake of the change of Government. Firms' outlook for their own activity also fell albeit not as sharply.
- Since then, monthly measures of business sentiment have improved off their lows. However, confidence continues to linger well below pre-election levels. We will be looking to see if this trend rings true for the QSBO as well.
- Of interest will be how the survey's key inflation gauges are tracking. We'll also take note of how capacity pressures in the construction sector are evolving and any further tightening in labour market indicators.



QSBO domestic trading activity and GDP

NZ Mar REINZ house sales and prices Apr 9-13 (tbc), Sales last: +1.5%, Prices last: 3.9%yr

- After slowing in early to mid-2017, the New Zealand housing market has been more positive in recent months. House prices lifted 1.5% over the three months to February - slightly less in Auckland and Canterbury, slightly more elsewhere. Market turnover has also picked up, albeit less emphatically.
- March will probably be another relatively buoyant month. Banks have been reducing mortgage rates and lending more freely.
- However, later in 2018 we expect a marked housing market slowdown. The bright-line test for taxing capital gains on resold properties will be extended from two to five years from April 1, foreign buyers will be restricted from mid-year, and further tax changes designed to cool house prices can be expected. At the same time, population growth is slowing and fixed mortgage rates will soon stop falling.

REINZ house prices and sales



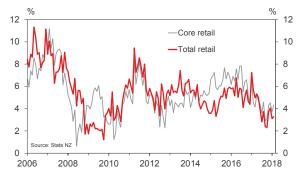
2000 2002 2004 2006 2008 2010 2012 2014 2016 2018

NZ Mar retail card spending

Apr 12, Last: -0.3%, WBC f/c: +0.6%

- Retail spending fell 0.3% in February. However, this followed a large 1.4% gain in January, and still left us with a fairly healthy picture of spending growth over the past year. The softness in February's spending figures was centred on two categories. The first was consumables, which Stats NZ suggested may have been affected by poor weather through the month. The other was fuel spending, which was weighed down by a fall in prices.
- We're expecting to see a 0.6% gain in retail spending in March, underpinned by a 0.7% lift in core categories. In part, this is a recovery from earlier weather related disruptions. In addition, we expect to see solid increases in categories such as hospitality through the Easter holiday period. Such gains are only partially offset by falls in fuel prices.

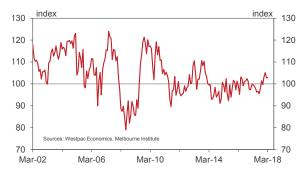
Card transactions, annual % change



Aus Apr Westpac-MI Consumer Sentiment Apr 11, Last: 103.0

- The Westpac-Melbourne Institute Consumer Sentiment Index rose 0.2% to 103.0 in March from 102.7 in February. The index remains in net optimistic territory above the 100 mark but below January's reading of 105.1. The survey detail suggests the negative impact of market volatility on sentiment in February eased but has been partially offset by new concerns about longer term prospects for the economy.
- The April survey is in the field over the week ended April 8. Financial markets have again been unsettled, the ASX200 down 2.9% since the March survey and US-China trade relations deteriorating further. Continued house price declines locally are also likely to be weighing on sentiment.

Consumer Sentiment Index



The week ahead

Aus Feb housing finance (no.)

Apr 12, Last: -1.1%, WBC f/c: -1.0%

Mkt f/c: -0.4%, Range: -1.2%% to 1.5%

- Australian housing finance approvals had a mixed month in Jan, the number of owner occupier approvals dipping 1.1% but the value of investor loans firming 1.1%. As always, housing data should be treated with extra caution around the summer holiday low period.
- Industry figures suggest Feb saw a similar dip in owner occupier approvals - we expect a 1.0% decline. It's difficult to envisage further gains in the value of investor loans although that would help explain the recent firming in total housing credit growth (i.e. the stock of debt outstanding, changes in which relate to both new loans and repayment behaviour).

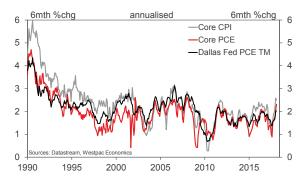
New finance approvals*



US Mar CPI

Apr 11, last 0.2%, WBC 0.0%

- Headline CPI inflation has settled a little above 2.0%yr in recent months.
- Come March, the monthly gain for core prices is likely to again be circa 0.2%; however, for headline inflation, this will be offset by weaker energy prices, leaving total prices little changed for the month. There will be more movement in the annual rates however, particularly for core inflation. This is because the first of the weak outcomes from 2017 is set to drop out of the annual calculation, March's -0.1%.
- Annual core inflation is expected to jump from 1.8%yr to 2.1%yr in the month. Because of the weight of energy prices in the month, annual headline inflation is likely to only edge up 0.1ppt to 2.3%yr.



Core inflation nearing target

Data calendar

		Last		Westpac forecast	Risk/Comment
Mon 09					
NZ	Mar REINZ house prices, %yr	3.9%	-	-	Due this week. Prices firmed, but gains muted in Auckland
	Mar REINZ house sales	1.2%	-	-	and turnover remains subdued.
Eur	Apr Sentix investor confidence	24.0	24.0	-	Holding at elevated level despite trade frictions.
UK	Mar Halifax house prices	0.4%	-	-	Annual price growth continues to cool, esp. in London.
Tue 10					
NZ	Q1 QSBO general business sentiment	-11	-	-	Election uncertainty dampened Q4, but is now fading.
Aus	Mar NAB business survey	21	-	-	Conditions at historic high - ripe for a pull-back.
Chn	Mar M2 money supply %yr	8.8%	8.9%	-	Tentative date 10-15.
	Mar aggregate financing, CNYbn	1170.0	1900.0	-	Tentative date 10-15.
	Mar new loans, CNYbn	839.3	1151.0	-	Tentative date 10-15.
Eur	ECB Praet speaks	-	-	-	Chief Economist at European Finance Forum event.
US	Mar NFIB small business optimism	107.6	-	-	Remain very positive.
	Mar PPI	0.2%	0.1%	-	Little interest in upstream prices; growth subdued.
	Feb wholesale inventories	1.1%	0.5%	-	Likely to support growth in Q1.
	Fedspeak	-	-	-	Kaplan in Beijing with media Q&A.
Wed 11					
Aus	Apr Westpac-MI Consumer Sentiment	103.0	-	-	So far has remained in net optimistic territory in 2018.
	RBA Governor Lowe	-	-	-	Regional variation in a national economy, Perth, 3pm AEST
Chn	Mar PPI %yr	3.7%	3.2%	-	At whim of global commodity prices.
	Mar CPI %yr	2.9%	2.6%	-	Upstream pressures easing; food inflation also slowing.
JK	Feb trade balance £bn	-3.1	-2.7	-	Brexit uncertainty and poor weather
	Feb industrial production	1.3%	0.6%	-	have dampened manufacturing sector conditions.
	Feb construction output	-3.4%	0.9%	-	Poor weather disrupted activity; public spending slowed.
US	Mar CPI	0.2%	0.0%	0.0%	Energy to offset core inflation.
	Mar monthly budget statement, \$bn	-215.2	-	-	Interest in this release set to grow.
Fhu 12					
NZ	Mar retail card spending	0.1%	-	0.6%	Recovery from softness, supported by hospitality, etc.
Aus	Apr MI inflation expectations	3.7%	-	-	Holding lower from mid-2017 expectations.
	Feb housing finance	1.1%	-0.4%	-1.0%	Mixed month in Jan, see textbox.
Eur	Feb industrial production	-1.0%	0.4%	-	Partial reversal of Jan weakness due.
	Bundesbank Weidmann speaks	-	-	-	On a crisis proof monetary union.
UK	Mar RICS house price balance	0%	0%	-	House price softness centred on London.
US	Mar import price index	0.4%	0.1%	-	Tariffs will impact in 2018 if implemented.
	Initial jobless claims	242k	-	-	Remain at historically low levels.
	FOMC meeting minutes	-	-	-	Further colour on risks to outlook of interest.
Fri 13					
NZ	Mar BusinessNZ manufacturing PMI	53.4	-	-	Production & orders taken a step down in recent months.
Aus	RBA Financial Stability Review	-	-		Regular half year update.
Chn	Mar trade balance USDbn	33.7	25.0	-	Post LNY, business back to normal.
Eur	Feb trade balance €bn	19.9	-	-	Robust surpluses continuing.
UK	BOE Governor Carney	-	-	-	Speaking at Canada Growth Summit in Toronto.
US	Feb JOLTS job openings	6312	-	-	Hires; fires; quits; and openings.
	Apr Uni. of Michigan sentiment prelim.	101.4	101.0	-	Sentiment following labour market trend.
	Fedspeak	-	-	-	Kaplan Q&A, Rosengren on eco., Bullard on living standards.

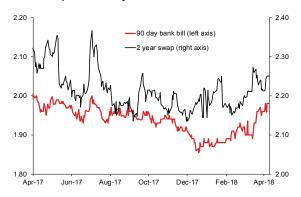
New Zealand forecasts

Economic Forecasts	Quarterly				Annual				
	2017 2018			Calendar years					
% change	Dec(a)	Mar	Jun	Sep	2016	2017	2018f	2019f	
GDP (Production)	0.6	0.6	0.6	0.7	4.0	2.9	2.7	3.0	
Employment	0.5	0.4	0.4	0.4	5.8	3.7	1.4	1.0	
Unemployment Rate % s.a.	4.5	4.4	4.4	4.4	5.3	4.5	4.5	4.7	
CPI	0.1	0.5	0.4	0.6	1.3	1.6	1.7	1.5	
Current Account Balance % of GDP	-2.7	-2.2	-2.3	-2.5	-2.2	-2.7	-2.4	-2.7	

¹ Annual average % change

Financial Forecasts	Jun-18	Sep-18	Dec-18	Mar-18	Jun-19	Sep-19
Cash	1.75	1.75	1.75	1.75	1.75	1.75
90 Day bill	1.90	1.90	1.90	1.90	1.90	2.05
2 Year Swap	2.20	2.20	2.30	2.40	2.55	2.70
5 Year Swap	2.70	2.75	2.90	3.05	3.15	3.25
10 Year Bond	2.90	3.00	3.20	3.30	3.35	3.40
NZD/USD	0.72	0.70	0.68	0.66	0.65	0.64
NZD/AUD	0.94	0.92	0.92	0.92	0.92	0.91
NZD/JPY	77.8	76.3	75.5	73.3	72.2	70.4
NZD/EUR	0.59	0.57	0.56	0.55	0.54	0.52
NZD/GBP	0.53	0.53	0.54	0.54	0.53	0.52
TWI	74.5	73.0	71.7	70.3	69.6	68.6

2 Year Swap and 90 Day Bank Bills



NZ interest rates as at market open on 9 April 2018

Interest Rates	Current	Two weeks ago	One month ago		
Cash	1.75%	1.75%	1.75%		
30 Days	1.88%	1.86%	1.78%		
60 Days	1.92%	1.91%	1.84%		
90 Days	1.98%	1.96%	1.90%		
2 Year Swap	2.25%	2.23%	2.22%		
5 Year Swap	Year Swap 2.69%		2.75%		

NZD/USD and NZD/AUD



NZ foreign currency mid-rates as at 9 April 2018

Exchange Rates	Current	Two weeks ago	One month ago
NZD/USD	0.7275	0.7237	0.7295
NZD/EUR	0.5919	0.5860	0.5926
NZD/GBP	0.5160	0.5119	0.5265
NZD/JPY	77.79	75.73	77.91
NZD/AUD	0.9468	0.9395	0.9290
тwi	75.09	74.71	75.06

International forecasts

Economic Forecasts (Calendar Years)	2014	2015	2016	2017	2018f	2019f
Australia						
Real GDP % yr	2.6	2.5	2.6	2.3	2.7	2.5
CPI inflation % annual	1.7	1.7	1.5	1.9	2.1	1.9
Unemployment %	6.2	5.8	5.7	5.5	5.5	5.6
Current Account % GDP	-3.0	-4.7	-3.1	-2.3	-2.8	-3.8
United States						
Real GDP %yr	2.6	2.9	1.5	2.3	3.0	2.5
Consumer Prices %yr	1.6	0.1	1.3	2.1	2.5	2.0
Unemployment Rate %	6.2	5.3	4.9	4.4	4.0	3.8
Current Account %GDP	-2.3	-2.3	-2.3	-2.6	-2.5	-2.4
Japan						
Real GDP %yr	0.3	1.1	1.0	1.5	1.3	1.0
Euroland						
Real GDP %yr	1.3	2.0	1.8	2.5	2.1	1.6
United Kingdom						
Real GDP %yr	3.1	2.2	1.8	1.7	1.6	1.6
China						
Real GDP %yr	7.3	6.9	6.7	6.9	6.3	6.1
East Asia ex China						
Real GDP %yr	4.2	3.8	3.9	4.5	4.3	4.3
World						
Real GDP %yr	3.6	3.4	3.2	3.8	3.9	3.7
Forecasts finalised 6 April 2018						

Interest Rate Forecasts	Latest	Jun-18	Sep-18	Dec-18	Mar-19	Jun-19	Sep-19	Dec-19
Australia								
Cash	1.50	1.50	1.50	1.50	1.50	1.50	1.50	1.50
90 Day Bill	2.04	2.02	1.98	1.94	1.90	1.88	1.86	1.85
10 Year Bond	2.66	2.75	2.95	3.15	3.20	3.00	3.10	3.10
International	·							
Fed Funds	1.625	1.875	2.125	2.125	2.375	2.625	2.625	2.625
US 10 Year Bond	2.81	2.90	3.10	3.35	3.50	3.40	3.40	3.30
ECB Deposit Rate	-0.40	-0.40	-0.40	-0.40	-0.20	0.00	0.00	0.00

Exchange Rate Forecasts	Latest	Jun-18	Sep-18	Dec-18	Mar-18	Jun-19	Sep-19	Dec-19
AUD/USD	0.7687	0.77	0.76	0.74	0.72	0.71	0.70	0.70
USD/JPY	107.16	108	109	111	111	111	110	110
EUR/USD	1.2259	1.22	1.22	1.21	1.19	1.21	1.23	1.26
AUD/NZD	1.0580	1.07	1.09	1.09	1.09	1.09	1.09	1.08

Contact the Westpac economics team

 Dominick Stephens, Chief Economist +64 9 336 5671

 Michael Gordon, Senior Economist +64 9 336 5670

 Satish Ranchhod, Senior Economist +64 9 336 5668

 Anne Boniface, Senior Economist +64 9 336 5669

 Paul Clark, Industry Economist +64 9 336 5656

Any questions email: economics@westpac.co.nz

Past performance is not a reliable indicator of future performance. The forecasts given in this document are predictive in character. Whilst every effort has been taken to ensure that the assumptions on which the forecasts are based are reasonable, the forecasts may be affected by incorrect assumptions or by known or unknown risks and uncertainties. The ultimate outcomes may differ substantially from these forecasts.

Disclaimer

Things you should know

Westpac Institutional Bank is a division of Westpac Banking Corporation ABN 33 007 457 141 ('Westpac').

Disclaimer

This material contains general commentary, and market colour. The material does not constitute investment advice. Certain types of transactions, including those involving futures, options and high vield securities give rise to substantial risk and are not suitable for all investors. We recommend that you seek your own independent legal or financial advice before proceeding with any investment decision. This information has been prepared without taking account of your objectives, financial situation or needs. This material may contain material provided by third parties. While such material is published with the necessary permission none of Westpac or its related entities accepts any responsibility for the accuracy or completeness of any such material. Although we have made every effort to ensure the information is free from error, none of Westpac or its related entities warrants the accuracy, adequacy or completeness of the information, or otherwise endorses it in any way. Except where contrary to law, Westpac and its related entities intend by this notice to exclude liability for the information. The information is subject to change without notice and none of Westpac or its related entities is under any obligation to update the information or correct any inaccuracy which may become apparent at a later date. The information contained in this material does not constitute an offer, a solicitation of an offer, or an inducement to subscribe for, purchase or sell any financial instrument or to enter a legally binding contract. Past performance is not a reliable indicator of future performance. Whilst every effort has been taken to ensure that the assumptions on which the forecasts are based are reasonable, the forecasts may be affected by incorrect assumptions or by known or unknown risks and uncertainties. The ultimate outcomes may differ substantially from these forecasts

Country disclosures

Australia: Westpac holds an Australian Financial Services Licence (No. 233714). This material is provided to you solely for your own use and in your capacity as a wholesale client of Westpac.

New Zealand: In New Zealand, Westpac Institutional Bank refers to the brand under which products and services are provided by either Westpac or Westpac New Zealand Limited ("WNZL"). Any product or service made available by WNZL does not represent an offer from Westpac or any of its subsidiaries (other than WNZL). Neither Westpac nor its other subsidiaries guarantee or otherwise support the performance of WNZL in respect of any such product. The current disclosure statements for the New Zealand branch of Westpac and WNZL can be obtained at the internet address www. westpac.co.nz. For further information please refer to the Product Disclosure Statement (available from your Relationship Manager) for any product for which a Product Disclosure Statement is required, or applicable customer agreement. Download the Westpac NZ QFE Group Financial Advisers Act 2008 Disclosure Statement at www.westpac.co.nz.

China, Hong Kong, Singapore and India: This material has been prepared and issued for distribution in Singapore to institutional investors, accredited investors and expert investors (as defined in the applicable Singapore laws and regulations) only. Recipients in Singapore of this material should contact Westpac Singapore Branch in respect of any matters arising from, or in connection with, this material. Westpac Singapore Branch holds a wholesale banking licence and is subject to supervision by the Monetary Authority of Singapore. Westpac Hong Kong Branch holds a banking license and is subject to supervision by the Hong Kong Monetary Authority. Westpac Hong Kong branch also holds a license issued by the Hong Kong Securities and Futures Commission (SFC) for Type 1 and Type 4 regulated activities. This material is intended only to "professional investors" as defined in the Securities and Futures Ordinance and any rules made under that Ordinance. Westpac Shanghai and Beijing Branches hold banking licenses and are subject to supervision by the China Banking Regulatory Commission (CBRC). Westpac Mumbai Branch holds a banking license from Reserve Bank of India (RBI) and subject to regulation and supervision by the RBI.

UK: The contents of this communication, which have been prepared by and are the sole responsibility of Westpac Banking Corporation London and Westpac Europe Limited. Westpac (a) has its principal place of business in the United Kingdom at Camomile Court, 23 Camomile Street, London EC3A 7LL, and is registered at Cardiff in

Disclaimer continued

the UK (as Branch No. BRO0106), and (b) authorised and regulated by the Australian Prudential Regulation Authority in Australia. Westpac is authorised in the United Kingdom by the Prudential Regulation Authority. Westpac is subject to regulation by the Financial Conduct Authority and limited regulation by the Prudential Regulation Authority. Details about the extent of our regulation by the Prudential Regulation Authority are available from us on request. Westpac Europe Limited is a company registered in England (number 05660023) and is authorised by the Prudential Regulation Authority and regulated by the Financial Conduct Authority and the Prudential Regulation Authority.

This communication is being made only to and is directed at (a) persons who have professional experience in matters relating to investments who fall within Article 19(5) of the Financial Services and Markets Act 2000 (Financial Promotion) Order 2005 (the "Order") or (b) high net worth entities, and other persons to whom it may otherwise lawfully be communicated, falling within Article 49(2)(a) to (d) of the Order (all such persons together being referred to as "relevant persons"). Any person who is not a relevant person should not act or rely on this communication or any of its contents. The investments to which this communication relates are only available to and any invitation, offer or agreement to subscribe, purchase or otherwise acquire such investments will be engaged in only with, relevant persons. Any person who is not a relevant person should not act or rely upon this communication or any of its contents. In the same way, the information contained in this communication is intended for "eligible counterparties" and "professional clients" as defined by the rules of the Financial Conduct Authority and is not intended for "retail clients". With this in mind, Westpac expressly prohibits you from passing on the information in this communication to any third party. In particular this communication and, in each case, any copies thereof may not be taken, transmitted or distributed, directly or indirectly into any restricted jurisdiction. This communication is made in compliance with the Market Abuse Regulation (Regulation(EU) 596/2014).

Investment Recommendations Disclosure

The material may contain investment recommendations, including information recommending an investment strategy. Reasonable steps have been taken to ensure that the material is presented in a clear, accurate and objective manner. Investment Recommendations for Financial Instruments covered by MAR are made in compliance with Article 20 MAR. Westpac does not apply MAR Investment Recommendation requirements to Spot Foreign Exchange which is out of scope for MAR.

Unless otherwise indicated, there are no planned updates to this Investment Recommendation at the time of publication. Westpac has no obligation to update, modify or amend this Investment Recommendation or to notify the recipients of this Investment Recommendation should any information, including opinion, forecast or estimate set out in this Investment Recommendation change or subsequently become inaccurate.

Westpac will from time to time dispose of and acquire financial instruments of companies covered in this Investment Recommendation as principal and act as a market maker or liquidity provider in such financial instruments.

Westpac does not have any proprietary positions in equity shares of issuers that are the subject of an investment recommendation.

Westpac may have provided investment banking services to the issuer in the course of the past 12 months.

Westpac does not permit any issuer to see or comment on any investment recommendation prior to its completion and distribution.

Individuals who produce investment recommendations are not permitted to undertake any transactions in any financial instruments or derivatives in relation to the issuers covered by the investment recommendations they produce.

Westpac has implemented policies and procedures, which are designed to ensure conflicts of interests are managed consistently and appropriately, and to treat clients fairly.

The following arrangements have been adopted for the avoidance and prevention of conflicts in interests associated with the provision of investment recommendations.

- (i) Chinese Wall/Cell arrangements;
- (ii) physical separation of various Business/Support Units;
- (iii) and well defined wall/cell crossing procedures;
- (iv) a "need to know" policy;
- (v) documented and well defined procedures for dealing with conflicts of interest;
- (vi) steps by Compliance to ensure that the Chinese Wall/Cell arrangements remain effective and that such arrangements are adequately monitored.

U.S.: Westpac operates in the United States of America as a federally licensed branch, regulated by the Office of the Comptroller of the Currency. Westpac is also registered with the US Commodity Futures Trading Commission ("CFTC") as a Swap Dealer, but is neither registered as, or affiliated with, a Futures Commission Merchant registered with the US CFTC. Westpac Capital Markets, LLC ('WCM'), a wholly-owned subsidiary of Westpac, is a broker-dealer registered under the U.S. Securities Exchange Act of 1934 ('the Exchange Act') and member of the Financial Industry Regulatory Authority ('FINRA'). This communication is provided for distribution to U.S. institutional investors in reliance on the exemption from registration provided by Rule 15a-6 under the Exchange Act and is not subject to all of the independence and disclosure standards applicable to debt research reports prepared for retail investors in the United States. WCM is the U.S. distributor of this communication and accepts responsibility for the contents of this communication. All disclaimers set out with respect to Westpac apply equally to WCM. If you would like to speak to someone regarding any security mentioned herein, please contact WCM on +1 212 389 1269. All disclaimers set out with respect to Westpac apply equally to WCM.

Investing in any non-U.S. securities or related financial instruments mentioned in this communication may present certain risks. The securities of non-U.S. issuers may not be registered with, or be subject to the regulations of, the SEC in the United States. Information on such non-U.S. securities or related financial instruments may be limited. Non-U.S. companies may not subject to audit and reporting standards and regulatory requirements comparable to those in effect in the United States. The value of any investment or income from any securities or related derivative instruments denominated in a currency other than U.S. dollars is subject to exchange rate fluctuations that may have a positive or adverse effect on the value of or income from such securities or related derivative instruments.

The author of this communication is employed by Westpac and is not registered or qualified as a research analyst, representative, or associated person under the rules of FINRA, any other U.S. selfregulatory organisation, or the laws, rules or regulations of any State. Unless otherwise specifically stated, the views expressed herein are solely those of the author and may differ from the information, views or analysis expressed by Westpac and/or its affiliates.