

# Not bad at all

# Preview of Q2 GDP (20 Sep, 10.45am) and current account (19 Sep, 10.45am)

## 13 September 2018

- We're expecting a 0.9% rise in June quarter GDP, a marked improvement from the subdued growth in previous quarters.
- In part, our forecast reflects some big one-off gains in particular sectors that are unlikely to be repeated.
- However, there are also some temporary negatives. Shutdowns in fuel and methanol production will subtract from growth in the June quarter, but boost in in the September quarter.
- The underlying story is of an economy that is trundling along slowly but steadily.
- Our forecast is higher than the Reserve Bank's low forecast of 0.5% growth - an important difference, given the increasing market speculation about OCR cuts.
- We expect the annual current account deficit to widen a little in the latest quarter. However, revisions are likely to narrow the deficit over the last few years, further highlighting how New Zealand's international position has improved in recent times.

	Mar-18 actual	Jun-18 Westpac f/c
GDP		
Quarterly % chg	0.5	0.9
Annual % chg	2.7	2.7
Annual average % chg	2.7	2.7

Balance of Payments		
Current account balance \$m, s.a.	-2,970	-2,070
Annual balance \$m	-7,643	-8,030
Annual balance % of GDP	-2.7	-2.8

After a few quarters of patchy, subdued growth, the stars seem to have aligned for the New Zealand economy during the June quarter. That's certainly not the message you might get from broad-brush indicators such as business confidence, which have fallen further in recent months. But as the data on real activity has rolled in, it has revealed growth ranging from modest to strong across a wide range of sectors. We're expecting next Thursday's GDP release to show a 0.9% rise for the quarter.

We would point out that our forecast is boosted by one-off factors to some degree. And it's still the case that growth has slowed guite a bit from its peak in 2016. But the underlying picture is of an economy that has trundled along slowly but steadily over 2018, rather than slowing further. Indeed, we expect the momentum to pick up a little over the next year, albeit temporarily, as increased government spending kicks in.

A stronger GDP result could be significant for financial markets on the day. We're likely to be at or near the top of the range of market forecasts, and more importantly, we're well ahead of the 0.5% increase that the RBNZ expected in its August Monetary Policy Statement. At the RBNZ's prompting, markets have been increasingly pricing in the possibility that the next move in the OCR is a cut rather than a hike. We do think there's a serious chance of a rate cut within the next year. But a much stronger than expected starting point for the economy (along with a lower exchange rate, and near-term inflation also likely to exceed the RBNZ's forecasts) would make difficult to justify cutting the OCR in the near future.

The other major data release next week, the balance of payments, is not usually a market mover and is even more likely to get lost in the mix this time. However, it does highlight one of the economy's good news stories. With the terms of trade reaching an all-time high and exports of services growing strongly, New Zealand's current account deficit has stayed low relative to history and the overseas debt position has improved significantly. We're expecting a slight widening of the deficit in the June quarter, but revisions could make the picture over the last few years look even more favourable.

#### Q2 GDP, 20 September

Our forecast of a 0.9% rise in production GDP follows three quarters of growth between 0.5% and 0.6%. This result would see the annual rate of growth hold steady at 2.7%.

As always, some aspects of our GDP forecast are more certain than others. The things that we're more confident about generally relate to the sectoral surveys that have released in recent weeks. Retail spending rose by 1.1%, building work was up 0.8%, and wholesale trade rose an estimated 1.6% after adjusting for prices. There was a strong lift in hours worked in the Quarterly Employment Survey, which is a direct input for some of the services sectors. And milk collections rose by about 8% in seasonally adjusted terms, although the actual figures are at a low ebb at this time of the season.

The manufacturing survey was more mixed. Food manufacturing was up overall, with a rise in dairy production and a rebound in meat processing after a weak March quarter, but a drop in production of beverages. There was a second quarter of strong growth in machinery and equipment manufacturing, which suggests that businesses are still prepared to invest.

Unfortunately, where we don't have a lot of clarity is in petroleum and chemical manufacturing - the manufacturing survey isn't used to calculate GDP in this case. Output is likely to have dropped sharply over the quarter, due to a planned maintenance shutdown at the Marsden Point refinery, and an unplanned shutdown in methanol production due to gas shortages. Our forecast assumes that these will knock 0.2% off total GDP for the quarter, but we've added this back into our September quarter forecast.

Another likely weak spot is in mining – we've assumed a 4% decline. That's not an unusually large drop for this small and volatile sector, and largely reflects the natural run-down of output from existing oil fields. However, we don't have an indicator for oil exploration, which anecdotally has been picking up again as oil prices have rebounded.

A few sectors are likely to get a significant boost from non-repeating factors, though the scale of their impact is uncertain. First, we expect a 4% rise for utilities, an unusually large but not unprecedented increase for this sector. Electricity generation rose sharply after a low March quarter, and there was also a sharp rise in the share generated by hydro, which is lower-cost and therefore higher value-added.

The next sector of note is transport. Rail freight in the South Island was severely disrupted by the Kaikoura earthquake in November 2016. But rail volumes rose sharply in the June quarter (we estimate +16% seasonally adjusted), back to pre-earthquake levels. Other measures of transport activity were generally positive as well, with air travel up and road user charges for heavy vehicles up strongly (though we only have two months of data for this).

The final area is the public sector, which has already seen some strong growth in recent quarters. Our main indicator here is government employee costs, deflated by the Labour Cost Index. As with road user charges, we only have data for the first two months, but April and May rose strongly and were well ahead of the Treasury's forecasts. Even if we conservatively assume that the June month was back on track, we're still looking at a rise of 2.5% for the quarter. This isn't a one-off factor per se, but we'd be very surprised if that rate of growth could be maintained from quarter to quarter.

## O2 current account, 19 September

We expect a current account deficit of 2.8% of GDP for the year to June. This represents a slight widening of the deficit from what we expect to be a revised March figure, as we'll discuss shortly.

The goods trade deficit for the June quarter was an estimated \$1.24bn in seasonally adjusted terms - an improvement on the March quarter blowout, but still weaker than the same time a year ago. The terms of trade moved in New Zealand's favour, with export prices rising more than import prices. Export volumes recovered from their March quarter decline, which appears to have had more to do with the timing of shipments than with the strength of overseas demand. Imports remain elevated, particularly for plant and machinery.

In contrast to goods, New Zealand's trade in services is in substantial surplus, and improved further in the June quarter. However, the major point of note here is a series of revisions to the data.

Firstly, annual revisions have resulted in a huge lift in services exports over the last few years. Estimates of spending by international students have bene updated, information on spending by cruise ship passengers has been improved, and earnings from film and TV production have been revised up sharply. At their peak, these revisions add about \$1bn to export earnings for the year to March 2017. The data for the last year hasn't been revised up by as much, but this will be subject to future rounds of revisions. (The tables and charts shown here are based on our estimates of the impact of these revisions on the current account.)

The other notable change is to the calculation of tourism earnings. The quality of the international visitor spending survey has been under question for some time, resulting in an extensive review of how it is constructed and recommendations for improvements. Those recommendations are starting to be put into place, and they appear to have resulted in a sharp step-up in the level of visitor spending - as much as 20% in the June quarter. We don't believe this is a genuine increase, but nevertheless it's what will go into the national accounts.

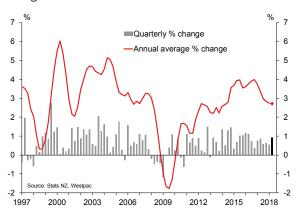
This will also enter the expenditure measure of GDP, although it only affects the composition rather than the total. If growth in spending by tourists is overstated, then growth in spending by New Zealand households will be understated by the same amount.

We expect the investment income deficit to widen a little to \$2.4bn for the June quarter, mainly due to higher profits for overseas-owned firms in New Zealand. We note that investment income will also be subject to annual revisions in the June quarter release, although history shows that the balance of revisions can go in either direction.

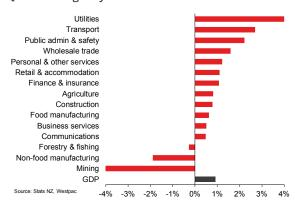
#### Michael Gordon

Senior Economist

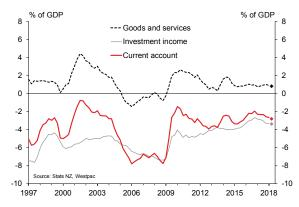
## GDP growth



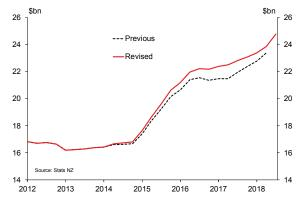
## Q2 GDP changes by sector



### Annual current account balance



# Exports of services, annual total



# Contact the Westpac economics team

Dominick Stephens, Chief Economist +64 9 336 5671 Michael Gordon, Senior Economist +64 9 336 5670 Satish Ranchhod, Senior Economist +64 9 336 5668 Anne Boniface, Senior Economist +64 9 336 5669 Paul Clark, Industry Economist +64 9 336 5656 Any questions email: economics@westpac.co.nz

Past performance is not a reliable indicator of future performance. The forecasts given in this document are predictive in character. Whilst every effort has been taken to ensure that the assumptions on which the forecasts are based are reasonable, the forecasts may be affected by incorrect assumptions or by known or unknown risks and uncertainties. The ultimate outcomes may differ substantially from these forecasts.

# **Disclaimer**

#### Things you should know

Westpac Institutional Bank is a division of Westpac Banking Corporation ABN 33 007 457 141 ('Westpac').

#### Disclaimer

This material contains general commentary, and market colour. The material does not constitute investment advice. Certain types of transactions, including those involving futures, options and high yield securities give rise to substantial risk and are not suitable for all investors. We recommend that you seek your own independent legal or financial advice before proceeding with any investment decision. This information has been prepared without taking account of your objectives, financial situation or needs. This material may contain material provided by third parties. While such material is published with the necessary permission none of Westpac or its related entities accepts any responsibility for the accuracy or completeness of any such material. Although we have made every effort to ensure the information is free from error, none of Westpac or its related entities warrants the accuracy, adequacy or completeness of the information, or otherwise endorses it in any way. Except where contrary to law, Westpac and its related entities intend by this notice to exclude liability for the information. The information is subject to change without notice and none of Westpac or its related entities is under any obligation to update the information or correct any inaccuracy which may become apparent at a later date. The information contained in this material does not constitute an offer, a solicitation of an offer, or an inducement to subscribe for, purchase or sell any financial instrument or to enter a legally binding contract. Past performance is not a reliable indicator of future performance. Whilst every effort has been taken to ensure that the assumptions on which the forecasts are based are reasonable, the forecasts may be affected by incorrect assumptions or by known or unknown risks and uncertainties. The ultimate outcomes may differ substantially from these forecasts.

#### Country disclosures

Australia: Westpac holds an Australian Financial Services Licence (No. 233714). This material is provided to you solely for your own use and in your capacity as a wholesale client of Westpac.

New Zealand: In New Zealand, Westpac Institutional Bank refers to the brand under which products and services are provided by either Westpac or Westpac New Zealand Limited ("WNZL"). Any product or service made available by WNZL does not represent an offer from Westpac or any of its subsidiaries (other than WNZL). Neither Westpac nor its other subsidiaries guarantee or otherwise support the performance of WNZL in respect of any such product. The current disclosure statements for the New Zealand branch of Westpac and WNZL can be obtained at the internet address www.westpac. co.nz. For further information please refer to the Product Disclosure Statement (available from your Relationship Manager) for any product for which a Product Disclosure Statement is required, or applicable customer agreement. Download the Westpac NZ OFE Group Financial Advisers Act 2008 Disclosure Statement at www.westpac.co.nz.

China, Hong Kong, Singapore and India: This material has been prepared and issued for distribution in Singapore to institutional investors, accredited investors and expert investors (as defined in the applicable Singapore laws and regulations) only. Recipients in Singapore of this material should contact Westpac Singapore Branch in respect of any matters arising from, or in connection with, this material. Westpac Singapore Branch holds a wholesale banking licence and is subject to supervision by the Monetary Authority of Singapore. Westpac Hong Kong Branch holds a banking license and is subject to supervision by the Hong Kong Monetary Authority. Westpac Hong Kong branch also holds a license issued by the Hong Kong Securities and Futures Commission (SFC) for Type 1 and Type 4 regulated activities. This material is intended only to "professional investors" as defined in the Securities and Futures Ordinance and any rules made under that Ordinance. Westpac Shanghai and Beijing Branches hold banking licenses and are subject to supervision by the China Banking Regulatory Commission (CBRC). Westpac Mumbai Branch holds a banking license from Reserve Bank of India (RBI) and subject to regulation and supervision by the RBI.

UK: The contents of this communication, which have been prepared by and are the sole responsibility of Westpac Banking Corporation London and Westpac Europe Limited. Westpac (a) has its principal place of business in the United Kingdom at Camomile Court, 23 Camomile Street, London EC3A 7LL, and is registered at Cardiff in the UK (as Branch No. BR00106), and (b) authorised and regulated by the Australian Prudential Regulation Authority in Australia. Westpac is authorised in the United Kingdom by the Prudential Regulation Authority. Westpac is subject to regulation by the

# **Disclaimer** continued

Financial Conduct Authority and limited regulation by the Prudential Regulation Authority. Details about the extent of our regulation by the Prudential Regulation Authority are available from us on request. Westpac Europe Limited is a company registered in England (number 05660023) and is authorised by the Prudential Regulation Authority and regulated by the Financial Conduct Authority and the Prudential Regulation Authority.

This communication is being made only to and is directed at (a) persons who have professional experience in matters relating to investments who fall within Article 19(5) of the Financial Services and Markets Act 2000 (Financial Promotion) Order 2005 (the "Order") or (b) high net worth entities, and other persons to whom it may otherwise lawfully be communicated, falling within Article 49(2)(a) to (d) of the Order (all such persons together being referred to as "relevant persons"). Any person who is not a relevant person should not act or rely on this communication or any of its contents. The investments to which this communication relates are only available to and any invitation, offer or agreement to subscribe, purchase or otherwise acquire such investments will be engaged in only with, relevant persons. Any person who is not a relevant person should not act or rely upon this communication or any of its contents. In the same way, the information contained in this communication is intended for "eligible counterparties" and "professional clients" as defined by the rules of the Financial Conduct Authority and is not intended for "retail clients". With this in mind, Westpac expressly prohibits you from passing on the information in this communication to any third party. In particular this communication and, in each case, any copies thereof may not be taken, transmitted or distributed, directly or indirectly into any restricted jurisdiction. This communication is made in compliance with the Market Abuse Regulation (Regulation(EU) 596/2014).

#### **Investment Recommendations Disclosure**

The material may contain investment recommendations, including information recommending an investment strategy. Reasonable steps have been taken to ensure that the material is presented in a clear, accurate and objective manner. Investment Recommendations for Financial Instruments covered by MAR are made in compliance with Article 20 MAR. Westpac does not apply MAR Investment Recommendation requirements to Spot Foreign Exchange which is out of scope for MAR.

Unless otherwise indicated, there are no planned updates to this Investment Recommendation at the time of publication. Westpac has no obligation to update, modify or amend this Investment Recommendation or to notify the recipients of this Investment Recommendation should any information, including opinion, forecast or estimate set out in this Investment Recommendation change or subsequently become inaccurate.

Westpac will from time to time dispose of and acquire financial instruments of companies covered in this Investment Recommendation as principal and act as a market maker or liquidity provider in such financial instruments.

Westpac does not have any proprietary positions in equity shares of issuers that are the subject of an investment recommendation.

Westpac may have provided investment banking services to the issuer in the course of the past 12 months.

Westpac does not permit any issuer to see or comment on any investment recommendation prior to its completion and distribution.

Individuals who produce investment recommendations are not permitted to undertake any transactions in any financial instruments or derivatives in relation to the issuers covered by the investment recommendations they produce.

Westpac has implemented policies and procedures, which are designed to ensure conflicts of interests are managed consistently and appropriately, and to treat clients fairly.

The following arrangements have been adopted for the avoidance and prevention of conflicts in interests associated with the provision of  $% \left( 1\right) =\left( 1\right) \left( 1$ investment recommendations.

- Chinese Wall/Cell arrangements;
- (ii) physical separation of various Business/Support Units;
- (iii) and well defined wall/cell crossing procedures;
- (iv) a "need to know" policy;
- (v) documented and well defined procedures for dealing with conflicts of interest:
- (vi) steps by Compliance to ensure that the Chinese Wall/Cell arrangements remain effective and that such arrangements are adequately monitored.

**U.S.:** Westpac operates in the United States of America as a federally licensed branch, regulated by the Office of the Comptroller of the Currency. Westpac is also registered with the US Commodity Futures Trading Commission ("CFTC") as a Swap Dealer, but is neither registered as, or affiliated with, a Futures Commission Merchant registered with the US CFTC. Westpac Capital Markets, LLC ('WCM'), a wholly-owned subsidiary of Westpac, is a broker-dealer registered under the U.S. Securities Exchange Act of 1934 ('the Exchange Act') and member of the Financial Industry Regulatory Authority ('FINRA'). This communication is provided for distribution to U.S. institutional investors in reliance on the exemption from registration provided by Rule 15a-6 under the Exchange Act and is not subject to all of the independence and disclosure standards applicable to debt research reports prepared for retail investors in the United States. WCM is the U.S. distributor of this communication and accepts responsibility for the contents of this communication. All disclaimers set out with respect to Westpac apply equally to WCM. If you would like to speak to someone regarding any security mentioned herein, please contact WCM on +1 212 389 1269. All disclaimers set out with respect to Westpac apply equally to WCM.

Investing in any non-U.S. securities or related financial instruments mentioned in this communication may present certain risks. The securities of non-U.S. issuers may not be registered with, or be subject to the regulations of, the SEC in the United States. Information on such non-U.S. securities or related financial instruments may be limited. Non-U.S. companies may not subject to audit and reporting standards and regulatory requirements comparable to those in effect in the United States. The value of any investment or income from any securities or related derivative instruments denominated in a currency other than U.S. dollars is subject to exchange rate fluctuations that may have a positive or adverse effect on the value of or income from such securities or related derivative instruments.

The author of this communication is employed by Westpac and is not registered or qualified as a research analyst, representative, or associated person under the rules of FINRA, any other U.S. selfregulatory organisation, or the laws, rules or regulations of any State. Unless otherwise specifically stated, the views expressed herein are solely those of the author and may differ from the information, views or analysis expressed by Westpac and/or its affiliates.